

Vice President for Business and Finance Facilities Planning & Management June 30, 2014





Vice President for Business and Finance Facilities Planning & Management June 30, 2014



Table of Contents

	of Pages
Preface	1
Building Inventory Summary	2
Land Inventory Summary	1
Outdoor Recreation and Athletic Facilities Summary	1
Building Inventory	28
Kearney (UNK)	
Lincoln (UNL) City & East Campus Nebraska Innovation Campus Other Nebraska Locations Institute of Agricultural and Natural Resources Medical Center (UNMC) Nebraska College of Technical Agriculture (NCTA) Omaha (UNO)	
Central Administration (UNCA)	
Land Inventory	2
Outdoor Recreation and Athletic Facilities Inventory	2
Campus Maps Kearney (UNK) Lincoln (UNL) & IANR locations Medical Center (UNMC) Nebraska College of Technical Agriculture (NCTA) Omaha (UNO)	8
Glossary	2

Preface

The following report contains data on Buildings, Land and Outdoor Recreation and Athletic Facilities in service at the University of Nebraska as of June 30, 2013.

This report provides management information and also serves as the basis for property insurance for University Facilities. Replacement costs include the construction cost (labor, materials, supervision, contractor's overhead and profit), fixed equipment, insurance and professional fees. It does not include the cost of movable equipment, land acquisition, artwork, utilities beyond the 5 foot line, sitework or the cost of moving. Fire insurance exclusions may allow for the reduction of the replacement cost by the cost of excavation and foundations below ground.

This information will be updated every year by representatives of the University of Nebraska campuses and then consolidated into publication format by the Office of Vice President for Business and Finance, Central Administration.

Building Inventory Summary

	umber of	Gross Building	Replacemen Cost as of June
Buildings Owned By	ildings	Area	30, 20
University of Nebraska - Kearney			
NU	47	1,937,891	\$335,066,75
NU Foundation	1	5,513	,
Others	1	30,657	
Total for University of Nebraska - Kearney	49	1,974,061	\$335,066,75
University of Nebraska - Lincoln			
NU	225	11,079,094	\$2,790,046,32
NU Parking Facility	5	2,065,813	\$81,924,77
Others	6	49,927	\$9,831,66
State of Nebraska	1	134,538	\$23,441,91
Total for University of Nebraska - Lincoln	237	13,329,372	\$2,905,244,68
University of Nebraska - Lincoln, Innovation Campus			
NU	2	145,924	\$19,227,55
Total for University of Nebraska - Lincoln, Innovation Campus	2	145,924	\$19,227,55
University of Nebraska - Lincoln, Other Nebraska Locations			
NU	47	166,825	\$21,248,07
Others	36	285,268	\$212,30
State of Nebraska	3	12,325	
Total for University of Nebraska - Lincoln, Other Nebraska Locations	86	464,418	\$21,460,37
University of Nebraska - Lincoln, Institute of Agriculture and Natura	al Resoi	ırces	
NU	305	1,108,533	\$80,429,81
NU Foundation	5	18,414	\$546,41
Others	4	13,101	\$1,007,85
State of Nebraska	5	46,986	\$5,715,02
Total for University of Nebraska - Lincoln, Institute of Agriculture and Natural Res	319	1,187,034	\$87,699,11
University of Nebraska - Medical Center			
NU	56	3,637,357	\$816,156,44
NU Foundation	2	24,086	\$4,256,03
NU Parking Facility	4	850,719	\$38,230,41
,	4	101,504	\$15,133,42
Others	4		
,	66	4,613,666	\$873,776,30
Others		4,613,666	\$873,776,30
Others Total for University of Nebraska - Medical Center		4,613,666 270,350	\$873,776,30° \$34,782,68

Building Inventory Summary

Iding Inventory Summary	Number of	Gross Building	Replacemen Cost as of June
Buildings Owned By	Buildings	Area	30, 201
University of Nebraska - Omaha			
NU	61	2,967,292	\$511,121,26
NU Foundation	3	62,646	\$1,999,92
NU Parking Facility	2	734,245	\$36,164,50
Others	2	90,539	\$10,089,17
State of Nebraska	1	1,021	
Total for University of Nebraska - Omaha	69	3,855,743	\$559,374,87
NU	6	99,394	\$8,966,17
NU Foundation	1	27,908	\$4,299,85
Total for University of Nebraska - Central Administration	7	127,302	\$13,266,02
University of Nebraska - All Building Inventory			
NU	770	21,412,660	
NU Foundation	12	138,567	\$4,617,045,095
NU Parking Facility	12	136,307	
	11	3,650,777	\$11,102,224
Others		ŕ	\$11,102,224 \$156,319,701
Others State of Nebraska	11	3,650,777	\$4,617,045,095 \$11,102,224 \$156,319,701 \$36,274,417 \$29,156,939
~ 4 -	11 53	3,650,777 570,996	\$11,102,224 \$156,319,700 \$36,274,41

Facilities Management Information Report Land Inventory Summary

Property Owned By	Acreage June 30, 2014
University of Nebraska - Kearney	
NU	514.76
Subtotal: University of Nebraska - Kearney	514.76
University of Nebraska - Lincoln	
NU	634.79
Subtotal: University of Nebraska - Lincoln	634.79
University of Nebraska - Lincoln, Innovation Campus	
NU	233.01
Subtotal: University of Nebraska - Lincoln, Innovation Campus	233.01
University of Nebraska - Lincoln, Other Nebraska Locations	
NU	21,381.87
NU Foundation	18,294.70
Others	2,470.25
Subtotal: University of Nebraska - Lincoln, Other Nebraska Locations	42,146.82
NU Foundation Subtestal University of Nebrooks Medical Contest	13.14
Subtotal: University of Nebraska - Medical Center	123.12
University of Nebraska - Nebraska College of Technical Agriculture	
NU	604.20
Subtotal: University of Nebraska - Nebraska College of Technical Agriculture	604.20
University of Nebraska - Omaha	
NU	471.55
NU Foundation	34.15
Others	1.34
Subtotal: University of Nebraska - Omaha	507.04
University of Nebraska - Central Administration	
NU	15.44
Subtotal: University of Nebraska - Central Administration	15.44
University of Nebraska - All Land Inventory	
NU	23,965.60
NU Foundation	18,341.99
Others	2,471.59
Grand Total	44,779.1

Outdoor Recreation and Athletic Facilities Inventory Summary

Facilities Owned By	Replacement Costs as of June 30, 2014
University of Nebraska - Kearney	
NU	\$3,388,015
Campus Total: University of Nebraska - Kearney	\$3,388,015
University of Nebraska - Lincoln	
NU	\$15,555,052
Others	\$6,546,814
Campus Total: University of Nebraska - Lincoln	\$22,101,866
University of Nebraska - Nebraska College of Technical Agr	
NU	\$6,001
Campus Total: University of Nebraska - Nebraska College of Technical Agriculture	\$6,001
University of Nebraska - Omaha	
NU	
Others	\$2,060,247
Others	\$2,060,247
Campus Total: University of Nebraska - Omaha	\$2,060,247 \$2,060,247

ilding Inventory Building Name	Campus Building Number	Type of Structure	Gross Building Area	Replacement Cost as of June 30, 201
versity of Nebraska - Kearney				,
·				
Kearney				
Antelope Residence Hall	194	A	76,298	\$11,970,27
Bruner Hall Annex	193	С	2,000	\$388,37
Bruner Hall of Science	157	A	86,974	\$25,614,20
Bruner Hall of Science Addition	157-01	BSC	23,325	\$7,147,84
Carillon Bell Tower	CBT	С	625	\$431,70
Centennial Towers East	188	В	101,038	\$14,749,13
Centennial Towers West	166	В	101,038	\$14,749,13
Central Utilities Plant	197	BSC	18,311	\$19,836,4
College of Education Building	190	A-B	49,054	\$12,305,4
Communications Center	180	С	23,224	\$3,557,10
Communications Center Addition	180-01	C	1,936	\$296,53
Conrad Hall	171	В	22,823	\$3,345,2
Cope Nebraska Safety Center	2386	D	708	\$93,6
Cope Nebraska Safety Center Addition	2386-01	D	1,051	\$139,02
Cope Stadium, Ron & Carol	191	A	23,304	\$6,098,92
Copeland Hall	158	C	27,221	\$4,169,3
Copeland Hall Addition	158-01	C	25,894	\$4,228,53
Cushing Coliseum	186	С	121,317	\$17,070,7
Facilities Building	184	С	14,883	\$1,976,9
Field House at Foster Field	192	С	8,835	\$1,917,1
Fine Arts Annex (Art Wing)	189	C	23,500	\$3,457,0
Fine Arts Building	163	В-С	65,960	\$8,867,2
Founders Hall	155	A	53,063	\$8,946,6
Frank House	179	С	14,448	\$2,646,43
General Services Building	185	С	9,532	\$1,298,8
Greenhouse	161	С	2,528	\$532,3
Health & Sports Center	2721	В	111,021	\$18,201,1
Heating Plant #1 (East)	168	С	2,318	\$615,5
Heating Plant #2 (West)	178	С	4,445	\$807,84
Mantor Hall	176	В	85,184	\$10,397,03
Martin Hall	170	A-B	40,142	\$5,012,1
Matheny Property	3028	D	2,164	\$109,22
Memorial Student Affairs Building	159	С	31,388	\$4,299,40
Men's Hall	173	В	42,742	\$6,522,22
Nebraskan Student Union	167	A-B	97,314	\$22,530,2
Nester Residence Hall North	195	A	43,642	\$6,831,00
Nester Residence Hall South	196	A	43,642	\$6,831,00
Ockinga Seminar Center	2683	С	5,229	\$853,9
Otto Olsen Vocational Arts	187	С	65,964	\$10,333,1
Randall Hall	177	В	45,176	\$6,441,0
Ryan Library, Calvin T.	160	В	122,308	\$21,127,7
Thomas Hall (A. O.)	162	С	23,120	\$3,541,2
University Heights Apartments	164	С	55,487	\$5,679,6
University Residence North	2914	D	49,988	\$5,532,3
University Residence South	2722	D	49,988	\$5,532,3
Welch Hall (Roland B.)	181	C	9,134	\$1,399,0
West Center	183	C	108,605	\$16,634,7
Building/Space Owned by NU		_	1,937,891	\$335,066,7
Alumni House (insured by others)	NA	C-1	5,513	
Building/Space Owned by NU Foundation	1111	<u> </u>	5,513	

Building Name	Campus Building Number	Type of Structure	Gross Building Area	Replacement Cost as of June 30, 2014
University of Nebraska - Kearney				
Kearney				
Museum of Nebraska Art	NA	C-2	30,657	
Building/Space Owned by Others			30,657	
		No. of		
Summary: University of Nebraska - Kearney		Bldgs.		
NU		47	1,937,891	\$335,066,753
NU Foundation		1	5,513	
Others		1	30,657	
Total for University of Nebraska - Kearney		49	1,974,061	\$335,066,753
Total all campuses		49	1,974,061	\$335,066,753

Building Inventory Building Name	Campus Building Number	Type of Structure	Gross Building Area	Replacement Cost as of June 30, 2014
University of Nebraska - Lincoln		Structure		J ************************************
•				
Lincoln City Campus				
1101 Y St	C210	D	4,341	\$118,938
420 University Terrace	C167	D	16,045	\$2,926,689
501 Building	C068	C-2	34,592	\$6,513,983
Alexander Building	C158	C-2	35,417	\$6,947,023
American Mathematics Competition Bldg	C072	C-2	4,927	\$946,180
Andersen Hall	C165	A	66,797	\$12,596,037
Andrews Hall	C003	C-2	69,296	\$14,792,820
Arsenal	IC019	C	8,370	\$857,273
Avery Hall	C005	C-2	105,707	\$28,721,497
Benton Hall	C031	C-2	14,589	\$2,695,357
Bessey Hall	C007	C-2	70,166	\$14,801,454
Burnett Hall	C009	C-2	71,928	\$15,184,980
Business Services Complex	C076	C	61,947	\$8,078,342
Campus Rec Equipment Building 2 - Cather Tennis Courts	C202	D-1	109	\$6,046
Campus Rec Equipment Building 3 - Whittier Fields	C203	D-1	55	\$6,172
Campus Rec Equipment Building 4 - Cather Tennis Courts	C204	D-1	170	\$6,046
Campus Rec Equipment Building 7 - Mabel Lee Fields	C207	С	191	\$5,234
Campus Recreation Boat House	C105	S	4,286	\$374,125
College of Business Administration	C048	C-2	119,817	\$38,028,566
Devaney Sports Center(w/Hendricks Training Complex)	C100	A	419,209	\$129,352,325
Eastside Suites	C221	В	181,853	\$30,285,805
Facilities Implement Building	C225	S	7,350	\$237,868
Facilities Management Shops	C187	С	69,329	\$4,923,044
Fairfield Hall	C032	C-2	14,745	\$2,695,357
Gaughan Multicultural Center, Jackie	C181	A	37,071	\$7,285,644
Hawks Championship Center	C200	S	129,348	\$15,254,940
Jorgensen Hall, Theodore & Voelte-Keegan Nanoscience Research Center	C205	A	160,884	\$53,602,553
Kauffman Academic Residential Center	C171	A	103,543	\$17,679,408
Landscape Services	C084	С	12,178	\$2,338,660
Landscape Services Chemical Storage Building	C163	S	621	\$118,552
Landscape Services Metal Building	C138	S	1,705	\$123,956
Landscape Services Metal Canopy	C190	S	1,476	\$44,358
Mabel Lee Fields IPC	C122	C-1	1,043	\$215,575
Mabel Lee Fields Pressbox	C126	D-1	629	\$183,020
Manter Hall of Life Sciences	C101	В	121,008	\$37,326,813
Morrill Hall	C022	В	95,284	\$19,982,284
Mueller Tower	C023	С	665	\$687,057
Nebraska Union	C026	C	233,503	\$66,959,099
Oldfather Hall	C075	В	113,948	\$34,094,616
Outdoor Adventures Center	C220	B-2	13,425	\$5,401,440
Pershing Military and Naval Science Building	C021	C-2	60,207	\$12,820,647
Richards Hall	C044	C-1	80,901	\$17,279,472
Robert E. Knoll Residential Center	C206	A	212,993	\$29,190,663
Seaton Hall	C030	C-2	25,956	\$4,787,261
Sheldon Museum of Art	C047	В	47,788	\$26,230,411
Temple Building	C053	C-2	76,489	\$20,230,411
The Courtyards	C180	C-2 C-2	187,395	\$38,673,697
The Courtyards The Village	C186	C-2 C-2	255,434	
				\$44,543,395 \$734,933
Track Office Building University Health Center	C133 C054	C	3,796	\$734,933 \$10,030,041
	CU54	C-2	47,263	\$10,039,041
University Housing Office	C774	C-2	22,119	\$3,911,871

Building Inventory	Campus Building	Type of	Gross Building Area	Replacement Cost as of
Building Name	Number	Structure	Area	June 30, 2014
niversity of Nebraska - Lincoln				
Lincoln City Campus				
UNL Children's Center	C217	В	16,625	\$4,306,614
Utility Plant - City Campus	C028	C-2	62,173	\$10,241,952
Van Brunt Visitors' Center - Mary Riepma Ross Media Arts Center	C175	A	32,327	\$11,556,978
Vine Street Apartments East	C161	D	26,752	\$3,707,357
Vine Street Apartments West	C160	D	33,984	\$4,424,530
Watson Building	C112	C-2	14,845	\$2,458,288
Westbrook Music Building	C058	В	87,010	\$17,204,411
Whittier Research Center	C130	В	124,579	\$32,499,871
Wick Alumni Center	C120	A	29,432	\$7,024,008
Woods Art Building	C025	A	32,098	\$6,688,266
ABEL-SANDOZ RESIDENTIAL COMPLEX				
Abel Hall	C061	В	262,694	\$63,019,167
Abel-Sandoz Food Service Building	C063	В	49,887	\$9,335,804
Abel-Sandoz Welcome Center	C208	A	16,179	\$6,602,630
Sandoz Hall	C062	В	120,799	\$23,258,582
ARCHITECTURE COLLEGE COMPLEX			ŕ	
Architecture Hall	C004	C-1	38,292	\$8,969,741
Architecture Hall Link	C140	A	14,780	\$2,861,270
Architecture Hall West	C019	C-2	50,409	\$11,137,576
BEHLEN-BRACE COMPLEX			,	" , ,
Behlen Laboratory	C060	В	32,985	\$7,330,802
Brace Laboratory	C008	C-1	39,200	\$8,745,818
CAMPUS REC & ATHLETICS COMPLEX			,	
Coliseum	C010	C-2	147,379	\$44,577,158
Cook Pavilion	C143	A	80,630	\$12,762,648
Sapp Recreation Facility	C000	С	73,913	\$10,641,178
CANFIELD ADMINISTRATION COMPLEX			,	" - , ,
Canfield Administration Building North	C052	C-2	39,289	\$7,737,161
Canfield Administration Building South	C001	A	53,490	\$10,762,214
CATHER-POUND-NEIHARDT RES COMPLEX	3		20,170	# - o , · o _,
Cather Hall	C040	В	104,942	\$19,448,361
Cather-Pound-Neihardt Food Service Building	C042	В	43,107	\$8,130,948
Heppner Hall - NRC	C038	C-2	22,576	\$4,031,018
Love Hall - NRC	C037	C-2	22,924	\$4,097,159
Piper Hall - NRC	C039	C-2	34,724	\$6,605,717
Pound Hall	C041	В	104,180	\$19,446,139
Raymond Hall - NRC	C036	C-2	51,348	\$9,652,858
COLLEGE OF EDUCATION & HUMAN SCIENCE COMPLEX	0030	0-2	51,540	Ψ7,032,030
Henzlik Hall	C055	C-2	68,203	\$14,377,231
Mabel Lee Hall	C073	В	101,682	\$21,671,962
Teachers College Hall	C170	A	57,666	\$11,040,804
ENGINEERING COLLEGE COMPLEX	C170	11	37,000	ψ11,0 1 0,00-
Nebraska Hall	C024	В	362,126	\$94,395,849
Othmer Hall	C024	A	155,608	
Scott Engineering Center	C173	В	178,637	\$53,123,551 \$55,023,871
	C129	A		\$55,083,871 \$5,371,271
Scott Engineering Link FACILITIES MANAGEMENT COMPLEX	C129	Λ	25,309	\$5,371,271
	C150		22.574	ØF 004 075
Facilities Management A&B	C152	С	23,561	\$5,024,067
Facilities Management C	C153	S	4,183	\$254,604
Facilities Management D	C154		10,732	\$646,945
Facilities Management E	C155	D	1,370	\$56,347
Facilities Management F	C156	S	1,560	\$82,433

Ilding Inventory	Campus Building Number	Type of Structure	Gross Building Area	Replacement Cost as of June 30, 2014
Building Name	rumber	Structure	Aica	June 30, 201
versity of Nebraska - Lincoln				
Lincoln City Campus				
GEORGE W. BEADLE CENTER COMPLEX				
Beadle Center, George W.	C148	A	161,262	\$49,723,983
Bioscience Greenhouses - Beadle Center	C149	A	25,835	\$5,024,07
HAMILTON HALL COMPLEX				
Hamilton Hall	C074	В	243,395	\$76,737,17
Hazardous Materials Facility	C177	С	5,525	\$1,198,87
HARPER-SCHRAMM-SMITH RES COMPLEX				
Harper Dining Center	C694	В	62,536	\$11,003,090
Harper Hall	C691	В	126,133	\$36,563,290
Schramm Hall	C692	В	125,819	\$33,676,820
Smith Hall	C693	В	125,567	\$37,246,40
KIMBALL-LIED PERFORMING ARTS COMPLEX				
Kimball Recital Hall	C091	В	37,075	\$7,922,518
Lied Center for Performing Arts (w/ Lied Commons)	C131	В	150,374	\$51,806,97
LOVE LIBRARY COMPLEX				
Love Library North & Link	C013	В	114,487	\$37,090,272
Love Library South	C011	C-2	179,523	\$56,500,749
MEMORIAL STADIUM COMPLEX				
Osborne Athletic Complex	C195	A	149,948	\$44,725,68
Schorr Center	C102	C-2	37,966	\$6,918,030
Stadium East	C049	В	77,870	\$39,719,792
Stadium North	C492	В	104,619	\$40,030,81
Stadium South	C502	В	78,690	\$86,141,219
Stadium West and Skyboxes	C050	В	264,771	\$96,464,778
SELLECK QUAD RES COMPLEX				
Selleck Quad Building D	C331	C-2	28,059	\$5,443,778
Selleck Quad Building E	C332	C-2	13,257	\$2,560,087
Selleck Quad Building F	C333	C-2	20,525	\$3,980,920
Selleck Quad Building G	C334	C-2	13,241	\$2,562,37
Selleck Quad Building H	C335	C-2	15,254	\$2,980,280
Selleck Quad Building J	C341	C-2	34,307	\$5,999,744
Selleck Quad Building K	C035	C-2	28,298	\$5,517,63
Selleck Quad Building L - Food Service	C342	C-2	39,067	\$6,768,996
Building/Space Owned by NU			8,743,490	\$2,238,061,617
PARKING FACILITIES				
14th and Avery Parking Garage	C183	В	566,223	\$16,558,71
17th & R Street Parking Garage	C176	В	571,557	\$28,627,35
18th & R Parking Garage	C223	В	390,600	\$13,846,90
19th and Vine Parking Garage	C209	В	322,729	\$11,440,850
Stadium Drive Parking Garage	C162	В	214,704	\$11,450,94
Building/Space Owned by NU Parking Facility	C102	D	2,065,813	\$81,924,779
Zananig, opace owned by 140 I alking I acinty			2,003,013	ψυ1,72π,775
Nebraska Champions Club	C178	D-2	23,400	\$5,474,295
Building/Space Owned by Others			23,400	\$5,474,295

Building Inventory				
	Campus Building	Type of	Gross Building	Replacement Cost as of
Building Name	Number	Structure	Area	June 30, 2014
University of Nebraska - Lincoln				
Lincoln East Campus				
Activities Building	A016	C-1	28,168	\$4,358,400
Agricultural Communications Building	A021	C-1	24,557	\$4,874,472
Agricultural Hall	A003	C-1	28,494	\$5,414,750
Agronomy & Horticulture / Forestry Shops	A121	S	1,220	\$101,341
Agronomy & Horticulture Greenhouse 1	A721	С	2,085	\$367,037
Agronomy & Horticulture Greenhouse 2	A731	C-2	10,439	\$1,834,475
Agronomy & Horticulture Greenhouse 3	A098	С	18,550	\$3,265,465
Agronomy & Horticulture Greenhouse 4	A093	C-2	44,346	\$7,629,305
Agronomy & Horticulture Outstate Testing Laboratory	A104	S	3,456	\$201,136
Agronomy & Horticulture Physiology Building	A106	D-1	5,432	\$589,002
Animal Holding Facility	A091	C-2	3,261	\$237,218
Animal Science Feed Storage	A135			
Animal Science Storage Building	A128	S	978	\$150,256
Barkley Memorial Center	A087	В	66,439	\$16,664,237
Behlen Metal Storage Building	A095	S	925	\$100,929
Biochemistry Hall	A009	A	37,716	\$7,940,484
Bio-fiber Development Laboratory	A075	C-2	2,269	\$460,511
C.Y. Thompson Library	A004	В	79,535	\$15,802,186
Campus Rec Equipment Building 5 - East Campus Rec Fields	A130	D-1	103	\$6,000
Campus Rec Equipment Building 6 - East Campus Tennis Courts	A131	C-1	237	\$25,765
Chase Hall	A002	C-2	61,679	\$13,943,755
Chemical Storage Building	A100	S	181	\$26,337
College of Dentistry (UNMC Bldg. & Program: UNL Host Campus)	A068	C-2	127,768	\$40,068,924
Community Garden Shed	A125	D-1	852	\$28,456
Conservation & Survey Annex	A057	C-2	4,528	\$592,873
East Thermal Energy Storage	A134	C-2	5,523	\$5,074,897
Entomology Greenhouse 2	A722	S	2,085	\$367,037
Entomology Greenhouse 3	A723	S	2,085	\$367,037
Entomology Hall	A040	C-2	36,886	\$7,989,185
Family Resource Center	A032	C-2	6,016	\$1,243,801
Fleming Field Annex Building	A203	S	6,050	\$210,880
Forestry Hall	A061	C-1	13,007	\$2,740,268
Hardin Hall	A065	В	158,824	\$48,200,986
Home Economics Building	A084	C-2	50,589	\$10,695,913
Implement Outstate Storage Building	A137			
Insectary Building	A035	C	6,760	\$885,158
Insecticide Storage Building	A083	C-2	480	\$34,925
Kiesselbach Crops Research Laboratory	A017	C	11,359	\$2,319,503
Landscape Services East Campus	A109	S	6,233	\$816,166
Landscape Services Equipment Building	A133	S	7,800	\$373,627
Larsen Tractor Museum	A060	C-2	6,554	\$858,157
Leverton Hall	A023	C-2	39,367	\$8,313,625
Library Depository Retrieval Facility	A122	C-2	10,152	\$3,531,471
Life Sciences Annex	A090	C-2	48,734	\$14,039,771
Miller Hall	A006	C-1	11,209	\$2,152,777
Modular Laboratory	A127	S	1,506	\$1,650,250
Morrison Life Sciences Research Center, Ken	A126	A	68,741	\$21,741,491
Mussehl Hall	A041	C-1	8,289	\$1,742,261
Natural Resources Research Annex	A732	C-2	4,402	\$1,342,806
Nebraska East Union	A086	C-2	86,363	\$14,917,624
Orchard House	A094	D-1	5,306	\$617,549
Perin Porch	A115	D-1	325	\$44,659

Building Inventory				
Building Name	Campus Building Number	Type of Structure	Gross Building Area	Replacement Cost as of June 30, 2014
University of Nebraska - Lincoln	- 10	otractare		J
•				
Lincoln East Campus				
Pesticide Storage Building	A111	В	400	\$58,205
Plant Pathology Greenhouse	A099	C-2	19,699	\$3,467,735
Plant Science Teaching Greenhouse	A024	C-1	8,104	\$2,499,489
Poultry Bldg F	A048	D-1	9,000	\$654,685
Poultry Bldg H & I	A047	D-1	9,000	\$654,685
Quilt Center	A124	A	38,315	\$14,722,048
Service Building	A058	C-1	7,203	\$1,100,264
Sewage Sterilization Plant	A097	C-2	7,705	\$1,931,316
Splinter Laboratories	A096	C-2	35,261	\$9,979,325
Staples Child Development Lab	A076	C-2	12,112	\$2,555,049
Stewart Seed Laboratory	A071	C-2	17,763	\$2,325,915
Teaching Greenhouse East	A028	S	3,243	\$826,483
Teaching Greenhouse West	A027	S	3,240	\$826,483
Utility Plant - East Campus	A029	C-2	19,363	\$2,957,549
Veterinary Diagnostic Center	A088	C-2	18,058	\$5,201,762
Veterinary Medicine and Biomedical Sciences Hall	A089	C-2	36,538	\$7,723,374
Warehouse 1	A077	C-2	20,134	\$1,942,217
Warehouse 2	A080	C-2	17,950	\$2,112,241
Waste Accumulation Building	A107	C-2	800	\$104,776
Water Sciences Laboratory	A062	C-1	5,760	\$1,198,227
ANIMAL SCIENCE COMPLEX				
Animal Science Building	A102	В	213,338	\$61,266,676
Animal Science Hoop 1	A132	О	5,600	\$84,727
Animal Science Hoop 2	A136	О	3,000	\$102,684
Animal Science Loafing Sheds (2), cost inc. in Animal Science Bldg.	A102	_	6,378	
Baker Hall	A067	В	53,988	\$15,905,359
Loeffel Meat Laboratory	A039	В	18,792	\$6,989,655
BURR-FEDDE-LOVE			,	. , ,
Burr Hall	A052	C-2	52,165	\$9,718,449
Fedde Hall	A053	C-2	17,923	\$3,303,597
Love Memorial Hall	A055	C-2	12,441	\$2,314,464
COLONIAL TERRACE APARTMENTS			ŕ	
Colonial Terrace Apt. A-1	A540	C-2	5,460	\$714,997
Colonial Terrace Apt. A-2	A541	C-2	5,460	\$714,997
Colonial Terrace Apt. A-3	A542	C-2	5,460	\$714,997
Colonial Terrace Apt. A-4	A543	C-2	5,460	\$714,997
Colonial Terrace Apt. B	A544	C-2	5,460	\$714,997
Colonial Terrace Apt. C-1	A545	C-2	2,772	\$362,995
Colonial Terrace Apt. C-2	A546	C-2	2,772	\$362,995
Colonial Terrace Apt. C-3	A547	C-2	2,772	\$362,995
Colonial Terrace Apt. C-4	A548	C-2	2,772	\$362,995
Colonial Terrace Apt. D-1	A549	C-2	5,508	\$743,739
Colonial Terrace Apt. D-2	A550	C-2	5,508	\$743,739
Colonial Terrace Apts. Shop 1	A551	D-1	1,154	\$30,803
Colonial Terrace Apts. Shop 2	A552	D-1	568	\$15,172
FOOD INDUSTRY COMPLEX	11332	D 1	300	Q13,172
Filley Hall (FIC)	A202	C-2	36,204	\$7,637,092
Food Industry Building (FIC)	A201	C-2	83,932	\$24,862,641
LAW COLLEGE COMPLEX	71201	C	05,752	Ψ2-7,002,0+1
McCollum Hall	A085	В	135,374	\$26,572,514
Welpton Courtroom Building	A103	C-2	16,248	\$3,324,403
welpton Courtroom Dunding	11103	C-2	10,240	φ <i>э,э</i> ∠ 4,4 03

Building Inventory Building Name	Campus Building Number	Type of Structure	Gross Building Area	Replacement Cost as of June 30, 2014
iversity of Nebraska - Lincoln				
Lincoln East Campus				
PLANT SCIENCE-KEIM COMPLEX				
Keim Hall	A036	C-2	55,907	\$18,805,201
Plant Sciences Hall	A092	В	97,453	\$20,978,985
UNIVERSITY PARK APARTMENTS				
University Park Apartments A	A561	C-2	6,871	\$922,190
University Park Apartments B	A562	C-2	7,819	\$1,114,268
University Park Apartments C	A563	C-2	6,015	\$769,641
University Park Apartments D	A564	C-2	7,519	\$954,780
Building/Space Owned by NU			2,335,604	\$551,984,708
Forage Research Laboratory - USDA	A066	C-1	7,874	\$1,661,074
National Agroforestry Center - USDA	A069	C-2	8,533	\$1,872,000
National Agroforestry Center Storage Building	A101	D	1,800	\$195,177
NE Statewide Arboretum Greenhouse & Headhouse(insured by others)	A110	-	2,518	
USDA Physiology Building	A108	D	5,802	\$629,122
Building/Space Owned by Others			26,527	\$4,357,373
Terry M. Carpenter & Jack G. McBride NE Ed. Telecomm. Center	A079	В	134,538	\$23,441,911
Building/Space Owned by State of Nebraska			134,538	\$23,441,911
Summary: University of Nebraska - Lincoln		No. of Bldgs.		
NU		225	11,079,094	\$2,790,046,324
NU Parking Facility		5	2,065,813	\$81,924,779
Others		6	49,927	\$9,831,668
State of Nebraska		1	134,538	\$23,441,911
Total for University of Nebraska - Lincoln		237	13,329,372	\$2,905,244,682
Total for Oniversity of Neoraska - Lincom		431	13,347,374	ψ 2,703,244,0 02
Total all campuses		237	13,329,372	\$2,905,244,682

Building Name	Campus Building Number	Type of Structure	Gross Building Area	Replacement Cost as of June 30, 2014
University of Nebraska - Lincoln, Innovation Campus				
Lincoln				
Coliseum (Ice Box)	IC011	A	79,099	\$13,215,654
Unit 1, Innovation Commons Condominiun (4H Bldg)	IC058	C	66,825	\$6,011,905
Building/Space Owned by NU			145,924	\$19,227,559
Summary: University of Nebraska - Lincoln, Innovation	Campus	No. of Bldgs.		
NU	Campac	2	145,924	\$19,227,559
Total for University of Nebraska - Lincoln, Innovation Campus		2	145,924	\$19,227,559
Total all campuses		2	145,924	\$19,227,559

	Structure	Area	Cost as o June 30, 201
Number	Structure		
Lations			
AA07	D-2	840	\$71,82
AA08	D-2	840	\$71,82
AA09	D-2	840	\$71,82
AA06	S	864	\$51,8
AA04	D-2	1,020	\$158,1
AA02	S	2,575	\$115,6
AA03	D-2	576	\$204,0
AA01	D-2	2,478	\$208,5
AA05	S	17,625	\$1,439,0
		27,658	\$2,392,6
O009	D-1	240	\$10,5
O010	D-1	300	\$15,8
O019	D-1	300	\$15,8
O001	D-1	320	\$16,9
O002	D-1	320	\$16,9
O003	S-1	895	\$105,7
O004	S-1	780	\$38,7
O011	D-1	300	\$15,8
O012	D-1	300	\$15,8
O013	D-1	300	\$15,8
O014	D-1	300	\$15,8
O015	D-1	300	\$15,8
O016	D-1	300	\$15,8
O017	D-1	300	\$15,8
O018	D-1	300	\$15,8
O032	D-1	1,177	\$373,6
O005	S-1	720	\$21,9
O006	D-1	4,080	\$701,2
O031	D-1	4,370	\$620,1
O020	D-1	384	\$16,9
O007	D-1	921	\$40,7
O021	D-1	6,000	\$740,7
O022	D-1	720	\$38,0
		576	\$25,3
			\$9,3
O008	D-1	550	\$49,8
			\$30,4
			\$25,3
			\$25,3
		26,475	\$3,066,7
F002	D-1	1,600	
F001	D-1	10,125	
F003	S	600	
	AA08 AA09 AA06 AA04 AA02 AA03 AA01 AA05 O009 O010 O019 O001 O002 O003 O004 O011 O012 O013 O014 O015 O016 O017 O018 O032 O005 O006 O031 O020 O007 O021 O022 O023 O024 O008 O030 O026 O027	AA07 D-2 AA08 D-2 AA09 D-2 AA06 S AA04 D-2 AA02 S AA03 D-2 AA01 D-2 AA05 S O009 D-1 O010 D-1 O010 D-1 O001 D-1 O002 D-1 O003 S-1 O004 S-1 O011 D-1 O012 D-1 O015 D-1 O015 D-1 O016 D-1 O017 D-1 O018 D-1 O018 D-1 O008 D-1 O000 D-1 O000 D-1 O001 D-1 O019 D-1 O0100 D-1 O0100 D-1 O011 D-1 O011 D-1 O012 D-1 O013 D-1 O014 D-1 O015 D-1 O016 D-1 O016 D-1 O017 D-1 O018 D-1 O020 D-1 O0005 S-1 O0006 D-1 O0007 D-1 O0010 D-1 O0020 D-1 O0020 D-1 O0021 D-1 O0021 D-1 O0020 D-1 O0020 D-1 O0021 D-1 O0020 D-1 O0020 D-1 O0020 D-1 O0020 D-1 O0021 D-1 O0020 D-1 O0020 D-1 O0020 D-1 O0020 D-1 O0021 D-1 O0020 D-1	AA07 D-2 840 AA08 D-2 840 AA09 D-2 840 AA06 S 864 AA04 D-2 1,020 AA02 S 2,575 AA03 D-2 576 AA01 D-2 2,478 AA05 S 17,625 27,658 O009 D-1 240 O010 D-1 300 O019 D-1 320 O002 D-1 320 O002 D-1 320 O003 S-1 895 O004 S-1 780 O011 D-1 300 O012 D-1 300 O012 D-1 300 O013 D-1 300 O014 D-1 300 O015 D-1 300 O015 D-1 300 O016 D-1 300 O017 D-1 300 O018 D-1 300 O018 D-1 300 O018 D-1 300 O032 D-1 1,177 O005 S-1 720 O006 D-1 4,080 O031 D-1 4,370 O020 D-1 384 O007 D-1 921 O021 D-1 6,000 O022 D-1 720 O023 D-1 576 O024 D-1 126 O008 D-1 576 O020 D-1 360 O027 D-1 360

ilding Inventory Building Name	Campus Building Number	Type of Structure	Gross Building Area	Replacemen Cost as of June 30, 201
versity of Nebraska - Lincoln, Other Nebraska I		Structure		J
Grand Island	20 000010110			
Exhibition Bldg Husker Harvest Day - Grand Island	I007	S	3,300	\$212,30
O'Connor Building - Residential (insured by others) Building/Space Owned by Others	L119	D-1	3,300	\$212,30
Lincoln			,,,,,,,	, ,
	6400	0	5 44 5	221101
Bus Garage	C198	S	5,417	\$344,84
Hewit Place	C174	A	35,697	\$5,972,19
Husker Hall	C147	A	13,769	\$2,546,80
Transportation Services (14th & Military)	C185	C & S	22,637	\$3,518,76
U Street Apartments	C159	D	20,546	\$2,391,41
CAMPUS REC ROPES COURSE	PPAA		•	2201.20
Campus Rec. Leadership Training Ctr.	BB08	С	280	\$291,39
Training Center House	BB04	D	6,656	\$244,71
Training Center Maintenance Building	BB05	S	5,000	\$191,54
Training Center Pavillion	BB03	С	2,690	\$287,00
Building/Space Owned by NU			112,692	\$15,788,67
OFF-CAMPUS SPACE LEASED	T.005		0.540	
1000 N 22nd St (insured by others)	L025		8,568	
1111 Lincoln Mall Nebraska Press (insured by others)	L021		12,190	
151 N 8th (insured by others)	L034		3,340	
1520 N 20th (insured by others)	L041		25,557	
1620 N 20th (insured by others)	L042		5,586	
1625 N 20th (insured by others)	L043		1,627	
201 N 13th (insured by others)	L030		3,311	
215 Centennial Mall (insured by others)	L028		5,903	
2511 Kimco Court A (insured by others)	L014		6,836	
3921 West Craw (insured by others)	L024		3,200	
4800 NW 35th, LAA Building 850 (insured by others)	L027		1,680	
4800-4825 Doris Bair Circle-Inventory (insured by others)	L048		9,745	
6520 N. 56th (insured by others)	L033		7,000	
Alex Gordon Training Complex (insured by others)	L045		46,557	
ARCH - UCIP - Main Street, Old City Hall (insured by others)	L009		2,532	
Campus Rec Ice Skating Rink (insured by others)	L018			
Fleming Concessions (insured by others)	L019		1,680	
Fleming Maintenance (insured by others)	L020		5,200	
Haymarket Park Baseball Stadium Complex (insured by others)	C196		80,025	
Haymarket Park Softball Stadium Complex (insured by others)	C197		11,056	
Infinity Self Storage, Theatre Storage (insured by others)	L038		240	
J.S. Lang, Theatre Storage (insured by others)	L037		2,400	
LAA Building 870, MwRSF (insured by others)	L047		5,000	
LAA Bunker - W Fletcher Ave (insured by others)	L035			
Lifelong Learning Ctr-Norfolk CC, NE R&E (insured by others)	L115		6,050	
Office of Technology Development (insured by others)	L022		5,663	
Saint Elizabeth Medical Center (insured by others)	L040		80	
Sharp Building (insured by others) Building/Space Owned by Others	L031		1,653 262,679	
			202,017	
Omaha				
OFF-CAMPUS SPACE LEASED	T 200		2.540	
6825 Pine St (insured by others)	L300		2,568	

E	Campus Building Number	Type of Structure	Gross Building Area	Replacement Cost as of June 30, 2014
University of Nebraska - Lincoln, Other Nebraska Location	ons			
Prairie Pines				
OFF-CAMPUS SPACE LEASED				
Prairie Pines Barn (insured by others)	L050		2,400	
Prairie Pines Quonset (insured by others)	L051		3,000	
Prairie Pines Tenant House (insured by others)	L049		1,385	
Stallion Ventures (insured by others)	L054		9,151	
Building/Space Owned by Others			15,936	
Walthill				
OFF-CAMPUS SPACE LEASED				
Omaha Nation Comm. Response Team (ONCRT)	L118		785	
Building/Space Owned by Others			785	
		No. of		
Summary: University of Nebraska - Lincoln, Other Nebra	aska Lo	c Bldgs.		
NU		47	166,825	\$21,248,076
Others		36	285,268	\$212,300
State of Nebraska		3	12,325	
Total for University of Nebraska - Lincoln, Other Nebraska Locations		86	464,418	\$21,460,377
Total all campuses		86	464,418	\$21,460,377

Building Inventory Building Name	Campus Building Number	Type of Structure	Gross Building Area	Replacement Cost as of June 30, 2014
University of Nebraska - Lincoln, Institute of Agric				J ,
•				
Agricultural Research & Development Center	- Meau			
Agricultural Research and Development Center Ag Meteorology HQ Bldg	M071	D-1	2,200	\$183,215
Ag Meteorology 11Q blug Ag Meteorology Storage	M102	D-1 S	2,600	\$7,512
Agronomy Chemical Storage (Pesticide)	M004	S	480	\$56,568
Agronomy Grain Bin	M110	C-1	100	\$13,363
Agronomy Grain Bin	M109	S		\$13,363
Agronomy Grain Bin	M108	S		\$13,363
Agronomy Grain Bin	M107	S		\$32,063
Agronomy HQ Bldg	M009	C-1	19,270	\$372,385
Agronomy Irrigation Storage	M075	D-1	366	\$133,976
Agronomy Machine Storage	M104	D-1	14,400	\$172,607
Agronomy Machine Storage LL4-7C	M112	C-1	38,079	\$1,666,437
Agronomy Project Storage	M085	D-1	680	\$133,976
Agronomy Project Storage (Entom-Ani Sci)	M077	D-1	3,700	\$133,976
Agronomy Project Storage (Entom-Ani Sci)	M078	D-1	3,000	\$133,976
Agronomy Shop Bldg	M006	C-1	6,615	\$397,348
Agronomy Well House	M106	C-1	280	\$13,363
ARDC Maintenance Facility	M186	S	19,405	\$1,334,166
ARDC Water Tower East	M173	S		\$709,386
ARDC Water Tower West	M172	S		\$709,386
ARDC Wellhouse 10A	M179	C-1	250	\$13,363
ARDC Wellhouse 12	M178	D-1	250	\$13,363
ARDC Wellhouse 23	M180	D-1	300	\$13,363
ARDC Wellhouse 27	M174	S	400	\$13,363
ARDC Wellhouse 9	M175	C-1	250	\$13,363
August N. Christenson Research and Education Building	M080	A-1	24,279	\$4,404,605
Beef Feedlot Commodity Storage	M205	D-1	5,100	\$422,393
CALMIT HQ LL4-7A	M111	C-1	17,826	\$965,396
CALMIT/SNR Load Line 4-7B (SNR Core Sample Storage)	M067	C-1	17,540	\$1,908,529
Cow-Calf Bull Development	M114	D-1	700	\$14,016
Cow-Calf HQ (Nutrition Barn)	M005	D-1	4,350	\$74,065
Cow-Calf Sec 29 Breeding Barn (Calving)	M115	D-1	3,000	\$118,059
Cow-Calf Sec 29 Scale House	M081	D-1	310	\$6,676
Cow-Calf Sec 31 Handling Fac	M116	D-1	410	\$10,684
Cow-Calf Sec 32 Handling Fac	M117	D-1	500	\$16,604
Cow-Calf Stock Well S4 Wellhouse (Section 36)	M204	D-1	36	\$1,939
Cow-Calf Stock Well S7 Wellhouse (Section 29)	M203	D-1	36	\$1,939
Dairy Breeding Barn (Heifer & Maternity)	M048	D-1	3,000	\$59,007
Dairy Calf Barn	M118	S	2,160	\$16,031
Dairy Free-Stall Hoop Structure	M120	S	7,930	\$159,168
Dairy Generator Shed Dairy Harvestore	M119 M121	C-1	100	\$13,363 \$106.780
•	M047	S S	6.400	\$106,780 \$200,064
Dairy Hay Storage (replaces M017-burned) Dairy Hospital Barn	M047 M051	D-1	6,400 1,500	\$200,964 \$40,227
Dairy Loafing Barn - Metal Structure	M185	S	7,925	\$175,314
Dairy Manager's Residence	M016	Ö	1,794	\$190,887
Dairy Milk Parlor	M002	C-2	4,723	\$978,105
Dairy Nutrition Barn	M072	C-2 C-1	3,800	\$170,390
Dairy Shop - Machine Storage	M015	S	2,800	\$49,983
Dairy Silo	M122	C-1	2,000	\$53,384
Dairy South Free-Stall	M084	C-1	5,103	\$201,537
Entomology Bee Building	M054	D-1	1,500	\$40,307
Entomology East Storage Shed	M023	D-1	1,500	\$40,227

Building Inventory Building Name	Campus Building Number	Type of Structure	Gross Building Area	Replacement Cost as of June 30, 2014
University of Nebraska - Lincoln, Institute of A				J
Agricultural Research & Development Cen				
Agricultural Research and Development Center	ici - Mcau			
Entomology HQ (Field Lab)	M027	D-1	2,900	\$114,063
Entomology West Storage Shed	M026	D-1	1,500	\$40,227
Entomology-Insect Storage Bldg.	M053	C-1	870	\$40,227
FAC Operations Load 2-9	M060	C-1	18,100	\$941,153
Farm Ops - Bin 10 (Brock Feedmill)	M183	S	,	\$26,692
Farm Ops - Bin 9 (Brock Feedmill)	M182	S		\$26,692
Farm Ops Bin 1	M133	S		\$16,031
Farm Ops Bin 11-Feedmill	M189	S	707	\$30,460
Farm Ops Bin 12	M199	S	707	\$30,460
Farm Ops Bin 13	M200	S	707	\$30,460
Farm Ops Bin 14	M201	S	707	\$30,460
Farm Ops Bin 15	M202	S	707	\$30,460
Farm Ops Bin 2	M134	S		\$16,031
Farm Ops Bin 3	M135	S		\$16,031
Farm Ops Bin 4	M131	S		\$26,692
Farm Ops Bin 5	M132	S		\$26,692
Farm Ops Bin 6 (Grain Bin 3-Feedmill)	M042	S	900	\$48,964
Farm Ops Bin 7 (Grain Bin 4-Feedmill)	M043	S	1,140	\$48,964
Farm Ops Bin 8 (Grain Bin 5-Feedmill)	M044	S	1,140	\$48,964
Farm Ops E Behlen Bin	M125	S		\$20,039
Farm Ops E-Farm Feedmill	M197	D-1	396	\$112,178
Farm Ops HQ (LLine 2-7)	M058	C-1	68,500	\$1,944,943
Farm Ops Machine Storage (LLine 1-7)	M055	C-1	35,840	\$1,017,015
Farm Ops MFS1	M127	S		\$20,428
Farm Ops MFS2	M126	S		\$10,214
Farm Ops MFS3	M129	S		\$2,347
Farm Ops MFS4	M128	S		\$20,428
Farm Ops N Chief Bin(Grain Bin 3-Line 1)	M045	S	1,000	\$32,120
Farm Ops S Chief Bin(Grain Bin 4-Line 1)	M046	S	1,000	\$32,120
Farm Ops Scale House	M130	D-1	120	\$13,352
Farm Ops W Behlen Bin	M124	S		\$20,039
Feedlot E Harvestore	M139	S		\$46,720
Feedlot Fencing Storage	M137	D-1	181	\$13,180
Feedlot Handling Facility South	M034	D-1	2,000	\$78,520
Feedlot Hay Storage (Beef Hay Shelter)	M012	S	7,168	\$63,954
Feedlot HQ	M032	D-1	1,500	\$109,952
Feedlot Individual Feeding Barn	M052	D-1	6,000	\$236,004
Feedlot Machine Repair Shop	M033	D-1	1,500	\$109,952
Feedlot Machine Storage (Beef Calving)	M008	D-1	3,000	\$51,071
Feedlot North Handling Facility	M082	D-1	13,266	\$521,819
Feedlot North Water Supply Building	M187	S	480	\$11,451
Feedlot South Feedmill (Beef Feedmill)	M010	D-1	994	\$283,663
Feedlot W Harvestore	M138	S		\$46,720
Feedmill - North-Animal Science	M007	C-2	5,187	\$1,941,427
Feedmill Bin Mill 1(GrainBin 1-Feedmill)	M040	S	346	\$29,017
Feedmill Bin Mill 2(GrainBin 2-Feedmill)	M041	S	346	\$29,017
Forestry Grain Bin	M145	S		\$2,668
Forestry Grain Bin	M103	S	160	\$7,512
Forestry Grain Bin	M146	S		\$2,668
Forestry Grain Bin	M144	S		\$2,668
Forestry Grain Bin	M143	S		\$2,668
Forestry Grain Bin	M142	S		\$2,668

Building Inventory Building Name	Campus Building Number	Type of Structure	Gross Building Area	Replacement Cost as of June 30, 2014
University of Nebraska - Lincoln, Institute of Agric	culture and Nat	tural Reso	ources	
Agricultural Research & Development Center	- Mead			
Agricultural Research and Development Center				
Forestry Greenhouse	M140	S	2,100	\$19,776
Forestry Headhouse	M141	D-1	510	\$6,584
Forestry HQ (Field Lab Sec 26 Bldg)	M038	D-1	4,800	\$177,261
Forestry Machine Storage	M039	S	3,000	\$91,035
Found'n Seed Chemical Storage	M192	S	1,111	\$130,927
Found'n Seed HQ (LLine 3-7A)	M061	C-1	63,723	\$1,808,218
Found'n Seed Pesticide Stores(LLine 3-9) Machine Storage	M062	C-1	1,120	\$31,788
Found'n Seed S Grain Bin 1	M148	S	-,	\$4,008
Found'n Seed S Grain Bin 10	M157	S		\$5,038
Found'n Seed S Grain Bin 11	M158	S		\$6,012
Found'n Seed S Grain Bin 12	M159	S		\$6,012
Found'n Seed S Grain Bin 13	M160	S		\$6,012
Found'n Seed S Grain Bin 14	M161	S		\$6,012
Found'n Seed S Grain Bin 15	M162	S		\$6,012
Found'n Seed S Grain Bin 16	M163	S		\$4,008
Found'n Seed S Grain Bin 17	M164	S		\$4,008
Found'n Seed S Grain Bin 18	M165	S		\$4,008
Found'n Seed S Grain Bin 2	M149	S		\$2,668
Found'n Seed S Grain Bin 3	M150	S		\$4,008
Found'n Seed S Grain Bin 4	M151	S		\$5,038
Found'n Seed S Grain Bin 5	M152	S		\$6,012
Found'n Seed S Grain Bin 6	M153	S		\$6,012
Found'n Seed S Grain Bin 7	M154	S		\$6,012
Found'n Seed S Grain Bin 8	M155	S		\$6,012
Found'n Seed S Grain Bin 9	M156	S		\$5,038
Found'n Seed Scale House	M147	D-1	80	\$6,584
Found'n Seed Wellhouse IR1	M191	D-1	370	\$19,926
Found'n Seed Wellhouse IR8	M176	C-1	250	\$13,363
Hort/Turf FOC HQ (former Field Lab HQ)	M037	D-1	7,500	\$403,913
Hort/Turf Greenhouse	M166	S	1,260	\$30,276
Hort/Turf Mach Storage(LLine2-6)	M057	C-1	12,200	\$533,843
Hort/Turf North Storage Garage (by old HQ)	M195	C-1	652	\$38,625
Hort/Turf Rhizotron(Root Observation Cellar)	M050	C	2,328	\$146,091
Hort/Turf South Storage Garage	M196	C-1	812	\$48,103
IAPC E- Farm North MOF	M198	C-1	4,124	\$223,342
IAPC Energy Farm Alcohol Pilot Plant	M035	S	4,028	\$225,240
IAPC Prawn Barn - Swine Energy Farm	M020	C-1	6,410	\$141,591
NE Forest Service Fire Apparatus Shop	M167	S	8,800	\$408,799
Physics & Astronomy Behlen Observatory	M022	C-1	9,580	\$1,596,490
Swine Asst Mgr's Resid (M021 relocated)	M091	О	1,440	\$127,689
Swine Biosecurity/Shower	M168	S	1,540	\$248,810
Swine Breeding Barn	M169	C-1	3,200	\$107,834
Swine Farrowing Barn (Housing)	M090	C-2	4,500	\$16,661
Swine Growing Unit (Research - Phase II)	M093	В	9,356	\$2,227,094
Swine Individual Feeding Unit	M171	C-1	2,000	\$53,384
Swine MOF # 0 (Research - Phase III1)	M094	C-1	3,000	\$188,334
Swine MOF # 1 (Research - Phase III2)	M095	C-1	3,000	\$188,334
Swine MOF # 2 (Research - Phase III3)	M096	C-1	3,000	\$188,334
Swine MOF # 3 (Research - Phase III4)	M097	C-1	3,000	\$188,334
Swine MOF # 4 (Farrowing Unit) - A	M031	D-1	2,448	\$114,750
Swine North Shop (Storage Bldg A)	M086	D-1	375	
Swille North Shop (Storage Didg A)	101(1(1(1)	17-1	3/3	\$16,833

ilding Inventory	Campus Building	Type of	Gross Building	Replacemen Cost as of
Building Name	Number		Area	June 30, 201
versity of Nebraska - Lincoln, Institute of Agri	iculture and Na	tural Reso	ources	
Agricultural Research & Development Cente	r - Mead			
Agricultural Research and Development Center				
Swine Pressure Tank Bldg	M193	D-1	213	\$6,55
Swine Ramp	M188	D-1	4,115	\$126,67
Swine Scale House (Storage Bldg B)	M087	D-1	229	\$11,47
Swine South Shop	M089	D-1	2,370	\$118,6
Swine Straw Storage	M170	C-1	1,890	\$220,23
Vet Science (Pig Nursery)	M074	D-1	1,800	\$32,12
Vet Science (Swine) Farrowing House	M088	D-1	1,080	\$34,68
Vet Science HQ (Cattle Research Barn)	M014	D-1	6,750	\$161,93
Building/Space Owned by NU			628,635	\$39,047,79
Agronomy Farm - Lincoln				
Boat Storage - FFW	H009	О	1,571	\$68,60
Con Agra Bldg (machine storage shed)	H021	S	9,600	\$575,13
Fertilizer	H006	D-1	782	\$45,70
Grain Bin	H017	S	346	\$7,10
Grain Bin	H016	S	346	\$7,10
Grain Bin	H015	S	346	\$7,10
Grain Bin	H018	S	691	\$20,0
Havelock Agronomy Farm Shop	H010	S	2,808	\$128,4
Quonset	H008	0	4,960	\$225,2
Soy Bean Storage	H005	0	1,571	\$44,63
Weed Lab	H011	0	3,085	\$142,88
Wheat Shop & Storage	H012	0	1,571	\$68,70
Building/Space Owned by NU	11012	O	27,677	
building/ space Owned by 140			21,011	\$1,340,84
USDA / ARS Research Support	H019	O	4,338	\$82,39
Building/Space Owned by Others			4,338	\$82,39
Arapaho Prairie in Arthur County				
ARAPAHO PRAIRIE				
Arapaho Prairie Nature Conservancy Shed	L112	S	2,400	\$17,40
Building/Space Owned by Others			2,400	\$17,40
Barta R & D Ranch at Long Pine				
BARTA R & D RANCH				
Barta Bros Ranch Headquarters Building	K006	D-1	4,510	\$261,37
Barta Bros Ranch Laboratory	K007	D-1	1,462	\$84,9
Barta Bros Ranch Machine Shed Long Pine	K005	S	6,840	\$69,4
Building/Space Owned by NU Foundation			12,812	\$415,70
Dalby-Halleck Farm at Virginia				
DALBY-HALLECK FARM				
Barn	D001	D-1	1,800	\$80,4
Farm House	D004	D-1	950	\$92,83
Garage	D002	D-1	300	\$13,40
Hay Storage Bldg	D003	D-1	2,592	\$37,07
_ ,				- ,-

Ilding Inventory Building Name	Campus Building Number	Type of Structure	Gross Building Area	Replacement Cost as of June 30, 201
versity of Nebraska - Lincoln, Institute of	Agriculture and Nat	tural Reso	ources	
Gudmundsen Sandhills Agricultural Labo	oratory at Whitman			
Cattle Handling Shed	T002	S	3,624	\$160,59
Employee House	T016	D-1	1,630	\$135,98
Gudmundsen House	T003	D-1	2,412	\$227,20
Horse Barn	T004	D-1	3,872	\$125,96
HQ Storage Bldg	T005	S	6,259	\$105,34
Livestock Demonstration Building	T017	S	1,967	\$264,83
Managers Garage	T008	D-1	988	\$39,33
Metal Shop Bldg	T009	S	765	\$47,97
Old Shop	T011	В	1,337	\$71,40
Sandhills Lab Conference Center	T006	D-1	3,685	\$409,65
South Meadow Barn	T012	В	1,422	\$54,10
South Meadow Cattle Handling	T018	S	1,275	\$89,26
South Meadow Garage	T013	В	1,065	\$45,62
South Meadow House	T014	D-1	2,352	\$254,09
Wagonhamer Education Center	T015	D-1	9,800	\$1,631,80
Building/Space Owned by NU			42,453	\$3,663,20
High Plains Agricultural Laboratory Sidne Shop Sidney Machine Shop	soo5 \$002	C-1 C-1	10,000 12,375	\$443,86 \$448,30
Building/Space Owned by NU	3002	C-1	22,375	\$892,17
High Plains Agricultural Laboratory Sidn	ev - Site #2			
8 8	- 3			
High Plains Ag Lab Office & HQs	S001	S	4,746	\$388,07
High Plains Ag Lab Office & HQs Building/Space Owned by NU	S001	S	4,746 4,746	\$388,07 \$388,07
	S001	S		
Building/Space Owned by NU	S001	S S		\$388,07
Building/Space Owned by NU Horning Forestry Farm at Plattsmouth			4,746	\$388,07 \$55,53
Building/Space Owned by NU Horning Forestry Farm at Plattsmouth Building 1 [lab, shop, office]	P001	S	4,746 1,152	\$388,07 \$55,53 \$10,81
Building/Space Owned by NU Horning Forestry Farm at Plattsmouth Building 1 [lab, shop, office] Building 3	P001 P002	S D-1	1,152 432	\$388,07 \$55,53 \$10,81 \$13,61
Building/Space Owned by NU Horning Forestry Farm at Plattsmouth Building 1 [lab, shop, office] Building 3 Building 4	P001 P002 P003	S D-1 D-1	1,152 432 832	\$388,07 \$55,53 \$10,81 \$13,61 \$29,34
Building/Space Owned by NU Horning Forestry Farm at Plattsmouth Building 1 [lab, shop, office] Building 3 Building 4 Building 5	P001 P002 P003 P004	S D-1 D-1 D-1	1,152 432 832 864	\$388,07 \$55,53 \$10,81 \$13,61 \$29,34 \$167,00
Building/Space Owned by NU Horning Forestry Farm at Plattsmouth Building 1 [lab, shop, office] Building 3 Building 4 Building 5 New Metal Shed w/2 Lean-to's	P001 P002 P003 P004	S D-1 D-1 D-1	1,152 432 832 864 4,209	\$388,07 \$55,53 \$10,81 \$13,61 \$29,34 \$167,00
Building/Space Owned by NU Horning Forestry Farm at Plattsmouth Building 1 [lab, shop, office] Building 3 Building 4 Building 5 New Metal Shed w/2 Lean-to's Building/Space Owned by NU	P001 P002 P003 P004	S D-1 D-1 D-1	1,152 432 832 864 4,209	

Ilding Inventory Building Name	Campus Building Number	Type of Structure	Gross Building Area	Replacement Cost as of June 30, 201
versity of Nebraska - Lincoln, Institute of Agr				J , 1
Northeast Research & Extension at Concord				
		D 1	12.260	ФЕ F Q 4 F
Cattle Shed / Beef Barn	E001	D-1	12,360	\$552,45
Feed Center	E002 E003	S C-2	2,544	\$340,47
Haskell Bldg HQ Insect Bldg	E003	D-1	10,681 384	\$1,656,03
Machinery (Machine Storage) Bldg	E004	D-1 S	3,080	\$27,28 \$137,41
Pesticide Storage Bldg	E005	D-1	400	\$71,51
Research Support Building	E012	S	5,525	\$320,74
Residence - Supervisor	E007	D-2	1,100	\$121,95
Shop / Storage Bldg	E008	D-1	7,392	\$660,83
Swine Grow, Finish & Support Bldg	E010	D-1	4,850	\$456,43
Swine Growing NE	E017	D-1	1,330	\$179,06
Swine Growing NW	E015	D-1	1,872	\$252,04
Swine Growing SE	E018	D-1	1,330	\$179,06
Swine Growing SW	E016	D-1	1,872	\$252,04
Swine Nursery	E014	D-1	900	\$121,17
Swine Research Center	E009	D-1	320	\$580,95
Swine Storage Building	E013	D-1	980	\$131,94
Building/Space Owned by NU			56,920	\$6,041,41
Northwest Agricultural Laboratory at Alliand	ce			
House North Place - Northwest Ag Lab	W002	D-1	1,000	\$115,31
Storage Shed North Place - Northwest Ag Lab	W002	D-1 D-1	1,800	\$78,01
Storage Shed North Place - Northwest Ag Lab	W004	D-1	100	\$4,34
Building/Space Owned by NU	W 003	D-1	2,900	\$197,66
Panhandle Research & Extension at Scottsb	luff			
Chemical Storage	J002	C-2	1,046	\$183,55
East Greenhouse	J021	S	1,584	\$38,91
Equipment Storage Building (with addition)	J003	S	7,600	\$239,35
Garage	J020	S	564	\$22,23
Greenhouse Storage Building	J025	S	1,800	\$67,36
Greenhouse-Glass	J026	S	2,015	\$161,21
Grounds Maintenance Shop	J005	S	1,600	\$178,44
J.G. Elliott Building	J001	В	74,521	\$11,383,56
North Greenhouse	J023	S	870	\$72,26
South Greenhouse	J024	S	1,470	\$122,29
Transplant Storage / Equipment Shop	J019	S	4,090	\$266,83
West Greenhouse	J022	S	1,547	\$38,91
Building/Space Owned by NU			98,707	\$12,774,95
OFF-CAMPUS SPACE LEASED				
North Platte NRD (NE Forest Service) Building/Space Owned by Others	L121		264 264	
			201	
Reller Farm in Lancaster County				
RELLER FARM	* 4 * *	0	2 400	a
Reller Wetlands Research Shed Building/Space Owned by NU Foundation	L111	S	2,400 2,400	\$105,00 \$105.00
			2,400	\$105,00
Research & Extension Center at Clay Center				
USDA transfer, Scen Ag Lab - 1st floor offices	L105	C-2	6,099	\$908,06

Building Name	Campus Building Number	Type of Structure	Gross Building Area	Replacement Cost as of June 30, 201
rersity of Nebraska - Lincoln, Institute of Agricult	ure and Na	tural Reso	ources	
Research & Extension Center at Clay Center				
Bill Krejci Veterinary Training Labs	I001	C-2	32,985	\$5,097,10
Clay Center - Agriculture Laboratory Machine Storage	1006	S	7 ,2 00	\$154,19
Clay Center - Agriculture Laboratory Pesticide Storage	1005	В	1,040	\$112,90
Clay Center - Agriculture Laboratory Shops	1003	C-2	4,000	\$350,82
Building/Space Owned by State of Nebraska			45,225	\$5,715,02
Rogers Memorial Farm at Eagle				
Chicken Coop	R008	D-1	160	\$
Farm Barn	R001	D-1	1,295	\$57,93
Farm Quonset	R003	S	2,400	\$64,24
Field Laboratory	R004	D-1	1,280	\$57,22
Garage	R013	D-1	720	\$28,90
Grain Bin 1 Eaton (6,000 Bushel)	R010	S	530	\$13,77
Grain Bin 2 NCB (3,000 Bushel)	R011	S	280	\$7,27
Grain Bin 3 SCB (3,000 Bushel)	R012	S	280	\$7,2
North Storage Shed	R007	D-1	1,120	\$31,33
Research and Machine Storage	R009	S	7,200	\$221,83
Rogers Memorial Farm House	R002	D-1	1,800	\$175,88
South Storage Shed	R006	D-1	1,120	\$17,99
Turkey Shed	R005	D-1	2,688	\$50,03
Building/Space Owned by NU			20,873	\$733,72
Saunders County				
KUON - NETV Tower (Ashland-Centrex)	M181	C-1	1,761	
Building/Space Owned by State of Nebraska			1,761	
Scottsbluff Agricultrual Laboratory at Mitchell				
Cattle Handling Facility	X029	S	3,500	\$358,05
Feedmill	X006	О	2,845	\$428,20
Feedmill Pumphouse	X022	D-1	36	\$4,84
Lionel Harris Lab	X010	В	9,470	\$1,183,3
Machinery Storage	X028	S	10,075	\$461,39
Potato Cellar	X016	D-1	3,299	\$111,18
Quonset Bldg	X017	D-1	1,600	\$71,39
Repair Shop	X018	D-1	5,025	\$32,22
Scale House	X003	D-1	50	\$8,89
South Pumphouse	X021	D-1	42	\$5,6
Water Distribution	X020	D-1	108	\$14,54
Well House	X019	D-1	80	\$11,11
Building/Space Owned by NU		·	36,130	\$2,690,94

ilding Inventory	Campus Building	Type of	Gross Building	Replacement Cost as of
Building Name	Number	Structure	Area	June 30, 201
iversity of Nebraska - Lincoln, Institute of Agr	riculture and Nat	tural Reso	ources	
West Central Research & Extension Center a	nt North Platte			
Agronomy Seed House	N041	D-1	1,617	\$72,27
Beef Barn 53	N002	В	4,703	\$212,02
Beef Handling Facility	N047	S	3,200	\$115,87
Calving Shed	N004	D-1	3,240	\$144,82
Chemical Storage Bldg	N005	D-2	660	\$141,60
Domestic Well House	N006	C-1	216	\$17,03
Dryland Barn [Horse Barn A]	N007	D-1	2,442	\$109,1
Dryland Machine Shed [Mach Shed B]	N008	D-1	1,221	\$54,62
Dryland Storage Shed	N009	S	6,500	\$69,5
Extension Office	N077	C-2	7,052	\$767,5
Feed Mill & Storage	N014	A	2,569	\$923,89
Fly Barn [Livestock Insect Barn]	N013	S	5,184	\$214,1
Garage [Haack 2-stall-West Place]	N019	D-1	528	\$23,6
Garage [Irrigation, 1-stall]	N018	D-1	224	\$9,9
Garage at House #9	N015	D-1	560	\$24,6
Garage/Storage at House #14	N011	D-1	678	\$29,5
Hay Barn (West Place)	N021	D-1	5,000	\$223,5
House #10/11	N032	D-1	2,856	\$392,7
House #14	N039	D-2	1,563	\$152,7
House #15	N038	D-1	1,563	\$152,7
House #16	N034	D-1	1,047	\$102,3
House #18	N033	D-1	1,362	\$133,0
House #19	N040	D-1	1,563	\$152,7
House #6	N031	D-2	1,872	\$186,0
House #9	N035	D-2	2,025	\$197,8
Individual Feed Center (Growsafe)	N097	D-1	10,800	\$105,5
Metal Storage Building	N094	S	5,800	\$133,5
Motor Pool	N016	D-1	627	\$28,0
Office Annex (Building 7/8)	N010	D-2	3,293	\$389,3
Old Horse Barn	N025	C-1	11,304	\$505,6
Plant Materials Bldg & Greenhouse	N027	C-1	10,145	\$1,600,7
Research & Extension Support Bldg	N091	S	8,467	\$129,2
SCS	N048	C-2	1,440	\$40,8
Seed Storage Building	N096	S	3,000	\$115,3
Shop	N042	D-1	5,617	\$301,2
Snyder Administration Building, W.P.	N001	C-2	13,500	\$2,271,1
Snyder Auditorium/Classroom	N095	C-2	4,000	\$791,9
Swine Shop & Office	N043	D-1	591	\$42,2
Variety Testing 2	N093	S	3,360	\$111,0
Wind Drift Research	N046	S	6,583	\$638,8
Building/Space Owned by NU			147,972	\$11,829,2
West Central Water Resources Field Laborat	ory at Brule			
WEST CENTRAL WATER RESOURCES FIELD LABORA	•			
Grain Bin 1 (8,000 bu)	BR01	S		\$21,9
Grain Bin 2 (22,000 bu)	BR02	S		\$45,9
Grain Bin 3 (22,000 bu)	BR03	S		\$45,9
Grain Bin 4 (22,000 bu)	BR04	S		\$45,9
Machine Storage Building	BR05	S	6,014	\$170,0
	21105		6,014	₩****

Building Inventory

8	J	Campus		Gross	Replacement
		Building	Type of	Building	Cost as of
Building Name		Number	Structure	Area	June 30, 2014

University of Nebraska - Lincoln, Institute of Agriculture and Natural Resources

Summary: University of Nebraska - Lincoln, Institute of Agricultur	No. of Bldgs.		
NU	305	1,108,533	\$80,429,814
NU Foundation	5	18,414	\$546,415
Others	4	13,101	\$1,007,855
State of Nebraska	5	46,986	\$5,715,028
Total for University of Nebraska - Lincoln, Institute of Agriculture and Natural Res	319	1,187,034	\$87,699,112
Total all campuses	319	1,187,034	\$87,699,112

Building Inventory	Campus Building Number	Type of Structure	Gross Building Area	Replacement Cost as of June 30, 2014
Building Name	Number	Structure	Area	June 30, 2014
University of Nebraska - Medical Center				
Omaha				
11 Plex - 411 South 41st Street	3888	D-2	6,864	\$443,396
11 Plex - 415 South 41st Street	2976	D-2	8,800	\$568,457
Academic and Research Services	399	В	57,382	\$23,105,278
Administration Annex VII - 3851 Leavenworth	3672	C-1	7,516	\$320,643
Administration Annex VIII - 412 So. Saddle Creek	3673	D-2	9,918	\$757,303
Administration Annex X (4230 Building)	3674	В	123,305	\$18,651,925
Administration Annex XIV - 4460/70 Farnam Street	4110	С	33,661	\$6,500,661
Administration Annex XIX - 4646 Jones Plaza	2612	D-1	1,132	\$80,426
Administration Annex XV - 4501 Dodge Street	4120	В	54,278	\$3,743,144
Administration Annex XVI - 4444 Farnam Street	4130	В	9,646	\$1,650,696
Administration Annex XX - 510 So. 38th Avenue	3020	D-1	5,580	\$517,398
Administration Annex XXI - 521 So. 38th Avenue	4544	D-1	5,471	\$693,273
Administration Annex XXII - 601 South Saddle Creek	4551	В	40,911	\$11,689,484
Administration Annex XXIII - 4646 Jones Plaza	4552	C	12,709	\$3,962,277
Administration Annex XXX - 3921 Mason Street	4556	В	25,000	\$2,273,106
Administration Annex XXXI - 3858 Marcy Street	AX31	C-1	2,400	\$79,283
Administration Building - 4260 South 40th Street	2970	В	45,372	\$6,558,744
Bennett Hall	403	В	60,576	\$11,445,557
Central Utilities Plant	387	В	41,518	\$42,544,068
College of Dentistry (Located on and insured by UNL campus)	620	C-2	127,768	
College of Nursing	397	В	70,288	\$14,354,717
Duplex - 3861 - 3863 Dewey Avenue	2614	D-2	4,160	\$268,725
Duplex - 3865 - 3867 Dewey Avenue	2615	D-2	4,160	\$268,725
Duplex - 3869 - 3871 Dewey Avenue	2616	D-2	4,160	\$268,725
Duplex - 3873 - 3875 Dewey Avenue	2617	D-2	4,160	\$268,725
Durham Outpatient Center	3027	В	242,447	\$62,626,389
Durham Research Center	3889	В	300,166	\$84,655,935
Durham Research Center II	4070	В	261,799	\$84,930,913
East Utility Plant	3891	В	20,884	\$22,834,213
Eppley Cancer Institute	390	В	54,659	\$10,612,276
Eppley Science Hall	391	В	120,359	\$23,140,651
General Supply Warehouse	405	S	10,576	\$390,265
Home Instead Center for Successful Aging	4100	В	31,870	\$10,096,239
House - 3901 Dewey Avenue (Admin Annex XVIII)	4543	D-1	2,984	\$192,758
House - 3905 Dewey Avenue	2978	D-1	2,900	\$187,333
Lied Transplant Center - Unit VII	3671	В	258,939	\$53,050,889
Maurer Center for Public Health	4140	В	64,588	\$11,733,011
Meyer Institute for Human Genetics	378	В	43,396	\$8,210,113
Michael F Sorrell Center for Health Science Education	4080	В	136,408	\$33,863,278
Pedestrian/Service Corridors (Tunnels)	380	В	32,852	\$14,091,732
Poynter Hall	398	В	43,125	\$8,471,709
Shackelford Memorial Laboratory	401	C-3	7,280	\$818,931
Specialty Services Pavilion	400	В	63,160	\$9,640,560
Stanley M. Truhlsen Eye Institute	4542	В	55,280	\$12,787,500
Student Apartments 602 S 38th Ave	4245	D	29,175	\$2,376,024
Student Apartments 608 S 38th Ave	4246	D	29,175	\$2,376,024
Student Life Center	392	C-2	64,755	\$7,639,673
UMA Eye Associates/Lion's Eye Bank	2613	C-1/C-2	18,337	\$2,217,523
University Hospital - Unit I	393	В	55,966	\$7,947,635
University Hospital - Unit II	395	В	98,462	\$23,687,156
University Hospital - Unit III	394	В	90,095	\$21,674,294
University Hospital - Unit IV	406	В	245,371	\$59,029,282

Building Name	Campus Building Number	Type of Structure	Gross Building Area	Replacement Cost as of June 30, 2014
versity of Nebraska - Medical Center				
Omaha				
University Hospital - Unit V - Medical Sciences Building	396	В	212,338	\$24,506,95
Weigel Williamson Center for Visual Rehabilitation	4090	D	4,707	\$897,19
Williams Science Hall, Joseph D. & Millie E., College of Pharmacy	379	В	65,156	\$13,545,07
Wittson Hall - McGoogan Library	407	В	203,413	\$46,910,178
Building/Space Owned by NU			3,637,357	\$816,156,440
International House (Formerly Potter House) - 428 So. 38th Avenue	2980	D-2	11,758	\$2,118,783
UNMC Alumni Center - 518 South 38th St.	NA	D-2	12,328	\$2,137,250
Building/Space Owned by NU Foundation			24,086	\$4,256,03
PARKING FACILITIES				
Parking Structure Lot #2	2973	В	297,309	\$13,360,75
Parking Structure Lot #44 (Under Lied Transplant Center)	3671	В		
Parking Structure Lot #50	3890	В	553,410	\$24,869,663
Parking Structure Lot #3 (Under Unit V - MSB Bldg.)	396	В		
Building/Space Owned by NU Parking Facility			850,719	\$38,230,417
Hattie B. Munroe Pavilion (1st Addition)	2972-01	C-2	20,498	\$3,253,830
Hattie B. Munroe Pavilion (2nd Addition)	2972-02	C-2	35,066	\$7,189,172
Hattie B. Munroe Pavilion (Original Bldg.)	2972	В	24,792	\$4,690,413
Ronald McDonald House - 620 South 38th Ave. (insured by others)	3022	D-2	21,148	
Building/Space Owned by Others			101,504	\$15,133,42
		No. of		
Summary: University of Nebraska - Medical Center		Bldgs. 56	3 637 357	\$916.15 <i>6.44</i> 0
NU Foundation		2	3,637,357 24,086	\$816,156,440 \$4,256,031
		4	24,086 850,719	
NU Parking Facility Others		4	101,504	\$38,230,417 \$15,133,421
Total for University of Nebraska - Medical Center		66	4,613,666	\$873,776,309
-			, ,	

Building Name	Campus Building Number	Type of Structure	Gross Building Area	Replacement Cost as of June 30, 2014
versity of Nebraska - Nebraska College of Techn	ical Agricultu	ıre		
Curtis				
Activities Center/Deli	CU26	C-1	12,754	\$1,890,256
Ag Mech Classroom/Welding Shop/Grounds Shop	CU27	C-2	7,992	\$1,184,850
Ag Mechanics/Shops	CU30	C-2	11,000	\$1,630,809
Aggie Central Residence Hall	CU48	В	19,780	\$2,048,263
Aggie West Residence Hall, George and Carol Garlick	CU47	В	22,061	\$995,788
Agriculture Hall	CU01	В	23,893	\$4,229,464
Animal Holding	CU51	C-2	3,706	\$549,435
Dean's Residence	CU09	D-1	3,206	\$380,240
East Residence Hall and Cafeteria	CU08	В	18,135	\$1,968,740
Equine Holding	CU35	S	1,864	\$138,175
Everett Stencel Livestock Teaching Center	CU44	S	39,944	\$2,689,599
Farm Practicum Classroom/Storage	CU38	D-1	2,044	\$329,88
Farm/Maintenance Building	CU50	S	13,200	\$191,87
Heating Plant	CU06	В	4,095	\$926,699
Horticulture Office/Greenhouse	CU32	D-1	8,112	\$1,252,292
Learning Resource Center	CU25	C-1	4,300	\$637,498
Livestock Working Facility	CU49	S	3,000	\$83,850
Nebraska Agriculture Industry Education Center	CU46	S	26,440	\$6,152,610
Veterinary Technology Teaching Complex(with Dairy Barn)	CU33	C-2	29,674	\$5,058,164
Wash Bay	CU31	C-2	1,680	\$249,070
West Residence Hall	CU07	В	13,470	\$2,195,10
				\$34,782,686

Building Inventory Building Name	Campus Building Number	Type of Structure	Gross Building Area	Replacement Cost as of June 30, 201
iversity of Nebraska - Omaha				
Center Campus				
Center Building (Chili Greens Clubhouse)	501	D-2	10,721	\$862,54
Center Dome (Chili Greens Dome)	502	D-2 A	49,353	
Central Storage Building	503	D-2	2,572	\$1,047,62 \$89,74
Building/Space Owned by NU Foundation	303	17-2	62,646	\$1,999,92
Dodge Campus				
Allwine Hall	7	A	151,782	\$33,898,07
Arts & Sciences Hall	1	C	166,245	
	023	A	27,813	\$26,025,97
Biomechanics Research Facility Control Utilities Plant				\$2,872,03
Central Utilities Plant Child Care Center	10 147	A C-1	14,516	\$11,040,58
			5,223 136,648	\$785,92
College of Public Affairs & Community Services (CPACS)	8	A		\$16,559,58
Community Engagement Center, Barbara Weitz	024	A	87,813	\$10,287,68
Criss Library, Dr. C. C. and Mabel L.	11	В	182,016	\$30,340,75
Durham Science Center	17	В	164,210	\$34,912,5
Eppley Administration Building	4	В	112,178	\$22,146,93
Health Physical Education and Recreation (HPER)	14	A	265,445	\$51,174,40
Henningson Memorial Campanile	18 2	С	2,130	\$2,145,2
Kayser Hall		В	57,964	\$10,028,4
Landscape Services	116	C-1	4,295	\$227,6
Milo Bail Student Center	5	A	152,572	\$28,720,88
Resource Conservation & Recovery Area (RCRA)	20	G	1,144	\$324,94
Roskens Hall, Ronald W. & Lois G	3	A	110,310	\$16,608,3
Sapp Fieldhouse, Lee & Helene (includes West Stadium)	9	A	152,713	\$21,749,42
Sculpture & Ceramics Studio	15	S	7,628	\$861,5
Strauss Performing Arts Center, Janet A and Willis S.	6	В	54,461	\$9,538,5
Weber Fine Arts Building, Del and Lou Ann	19	C-2	80,078	\$15,367,4
Welcome Center	124	D-1	12,832	\$1,792,99
MARVERICK VILLAGE	74	Б.	47.504	#0.000 T/
Maverick Village - Building 1	71	D	17,581	\$2,323,70
Maverick Village - Building 3	73	D	17,581	\$2,323,70
Maverick Village - Building 4	74	D	17,581	\$2,323,70
Maverick Village - Building 5	75	D	17,581	\$2,323,70
Maverick Village - Building 6	76	D	17,581	\$2,323,70
Maverick Village - Building 7	77	D	17,581	\$2,323,70
Maverick Village - Building 8	78	D	17,581	\$2,323,70
Maverick Village - Building 9	79	D	17,581	\$2,323,70
Maverick Village - Office/Administration - Building 2	72	D	7,500	\$628,17
UNIVERSITY VILLAGE		-		*
Calamus Hall	64	D	28,902	\$3,812,92
Cedar Hall	67	D	28,902	\$3,812,92
Loup Hall	66	D	28,902	\$3,812,92
Nemaha Hall	65	D	28,902	\$3,812,92
Niobrara Hall	61	D	14,553	\$923,73
Office / Administration	60	D	3,840	\$487,81
Platte Hall	63	D	28,902	\$3,812,92
Red Willow Hall	62	D	14,553	\$1,926,02

ilding Inventory	Campus Building Number	Type of	Gross Building	Replacement Cost as of
Building Name	Number	Structure	Area	June 30, 201
versity of Nebraska - Omaha				
Dodge Campus				
PARKING FACILITIES				
East Parking Garage	16	В	452,172	\$22,143,32
West Parking Garage	22	В	282,073	\$14,021,18
Building/Space Owned by NU Parking Facility			734,245	\$36,164,50
Other Nebraska Locations				
Allwine Farm				
Farm Building - Residence	303	D	1,324	\$92,05
Research Building (Solar)	305	D	864	\$106,97
BENNINGTON				
Glacier Creek Prairie Barn	303	D	4,385	\$684,60
ELKHORN				
TL Davis Prairie Data Shack	NA	D	65	\$7,80
Building/Space Owned by NU			6,638	\$891,50
COLLEGE OF CONTINUING STUDIES				
Peter Kiewit Conference Center (insured by others)	404	A	1,021	
Building/Space Owned by State of Nebraska			1,021	
Pacific Campus				
Mammel Hall	205	A	123,096	\$26,191,48
Peter Kiewit Institute	201	A	195,692	\$46,970,59
PKI Landscape & Grounds	207	A	720	\$159,1
SCOTT COURT HOUSING				
Scott Court Housing - Building 1	206	D	46,453	\$6,115,05
Scott Court Housing - Building 2	206	D	46,453	\$6,115,05
Scott Court Housing - Building 3	206	D	46,453	\$6,115,05
Scott Court Housing - Building 4	206	D	46,453	\$6,115,05
SCOTT VILLAGE				
Scott Village - Building A	204	D	17,381	\$2,297,27
Scott Village - Building B	204	D	17,381	\$2,297,27
Scott Village - Building C	204	D	17,381	\$2,297,27
Scott Village - Building D	204	D	17,381	\$2,297,2
Scott Village - Building E	204	D	17,381	\$2,297,27
Scott Village - Building F	204	D	17,381	\$2,297,27
Scott Village - Building G	204	D	17,381	\$2,297,27
Scott Village - Building H	204	D	17,381	\$2,297,27
Scott Village - Building I	204	D	17,381	\$2,297,27
Scott Village - Building J	204	D	17,381	\$2,297,27
Scott Village - Office/Administration Building	204	D	5,904	\$445,57
Building/Space Owned by NU			685,034	\$121,199,72
Scott Conference Center	203	D	30,584	\$5,584,80
Scott Residence Hall	202	D	59,955	\$4,504,30
Building/Space Owned by Others			90,539	\$10,089,17

Building Name	Campus Building Number	Type of Structure	Gross Building Area	Replacement Cost as of June 30, 2014
University of Nebraska - Omaha				
Summary: University of Nebraska - Omaha		No. of Bldgs.		
NU		61	2,967,292	\$511,121,266
NU Foundation		3	62,646	\$1,999,926
NU Parking Facility		2	734,245	\$36,164,505
Others		2	90,539	\$10,089,173
State of Nebraska		1	1,021	
Total for University of Nebraska - Omaha		69	3,855,743	\$559,374,870
Total all campuses		69	3,855,743	\$559,374,870

Building Name	Campus Building Number	Type of Structure	Gross Building Area	Replacement Cost as of June 30, 2014
University of Nebraska - Central Administration				
D. B. and Paula Varner Hall	A082	A	27,908	\$4,299,852
Building/Space Owned by NU Foundation			27,908	\$4,299,852
Lincoln				
Cold Storage Building (Documents Facility)	C232	S	9,940	\$375,323
J6 Building	C231	C	9,137	\$859,938
NEMA Building	C228	A	12,931	\$695,285
Ready Building	C230	С	4,285	\$342,531
TAG Building	C229	D	21,330	\$2,670,622
United States Property and Fiscal Office (USPFO)	C227	D-S	41,771	\$4,022,476
Building/Space Owned by NU			99,394	\$8,966,176
Summary: University of Nebraska - Central Administrati	on	No. of Bldgs.		
NU		6	99,394	\$8,966,176
NU Foundation		1	27,908	\$4,299,852
Total for University of Nebraska - Central Administration		7	127,302	\$13,266,028
Total all campuses		7	127,302	\$13,266,028

Facilities Management Information Report Land Inventory

Property Name	City	County	Acreage June 30, 2014
niversity of Nebraska - Kearney		,	-
•	**	D 66.1	105.5
Campus, UNK	Kearney	Buffalo	127.5
Cope Nebraska Center for Safety Education	Kearney	Buffalo	11.6
Cranewood Property	Kearney	Buffalo	3.5
HHLS Farmland	Kearney	Buffalo	252.3
Saunders Property	Kearney	Buffalo	0.9
University Heights Apartments	Kearney	Buffalo	10.0
University Village	Kearney	Buffalo	103.5
Westlake Acreage	Kearney	Buffalo	5.2
Owned by NU			514.70
Campus Total: University of Nebraska - Kearney			514.70
niversity of Nebraska - Lincoln			
Campus, Lincoln City	Lincoln	Lancaster	279.4
Campus, Lincoln East	Lincoln	Lancaster	342.7
Off campus sites in Lincoln	Lincoln	Lancaster	12.6
Owned by NU			634.7
Campus Total: University of Nebraska - Lincoln			634.7
niversity of Nebraska - Lincoln, Innovation Campus			
Innovation Campus	Lincoln	Lancaster	233.0
Owned by NU			233.0
Campus Total: University of Nebraska - Lincoln, Innovation Cam	pus		233.0
Campus Total: University of Nebraska - Lincoln, Innovation Cam			233.01
		Saunders	
niversity of Nebraska - Lincoln, Other Nebraska Loc	ations	Saunders Lancaster	9,487.5
niversity of Nebraska - Lincoln, Other Nebraska Loc Agriculture Research & Development Center	ations Mead		9,487.5 486.1
niversity of Nebraska - Lincoln, Other Nebraska Loc Agriculture Research & Development Center Agronomy Farm Campus Rec Adventure Sites	ations Mead Lincoln	Lancaster	9,487.5 486.1 136.9
niversity of Nebraska - Lincoln, Other Nebraska Loc Agriculture Research & Development Center Agronomy Farm Campus Rec Adventure Sites Cedar Canyon (FHA)	ations Mead Lincoln Lincoln	Lancaster Lancaster	9,487.5 486.1 136.5 640.0
niversity of Nebraska - Lincoln, Other Nebraska Loc Agriculture Research & Development Center Agronomy Farm Campus Rec Adventure Sites Cedar Canyon (FHA) Cedar Point Biological Station	ations Mead Lincoln Lincoln North Platte Cedar Point	Lancaster Lancaster Lincoln Keith	9,487.£ 486.1 136.9 640.0 993.9
niversity of Nebraska - Lincoln, Other Nebraska Loc Agriculture Research & Development Center Agronomy Farm Campus Rec Adventure Sites Cedar Canyon (FHA)	ations Mead Lincoln Lincoln North Platte Cedar Point Virginia	Lancaster Lancaster Lincoln Keith Gage	9,487.5 486.1 136.9 640.0 993.9 479.0
niversity of Nebraska - Lincoln, Other Nebraska Loc Agriculture Research & Development Center Agronomy Farm Campus Rec Adventure Sites Cedar Canyon (FHA) Cedar Point Biological Station Dalby-Halleck Farm Gudmundsen Sandhills Lab	ations Mead Lincoln Lincoln North Platte Cedar Point Virginia Whitman	Lancaster Lancaster Lincoln Keith Gage Cherry	9,487.5 486.1 136.9 640.0 993.9 479.0 1,400.0
niversity of Nebraska - Lincoln, Other Nebraska Loc Agriculture Research & Development Center Agronomy Farm Campus Rec Adventure Sites Cedar Canyon (FHA) Cedar Point Biological Station Dalby-Halleck Farm Gudmundsen Sandhills Lab High Plains Agricultural Lab	ations Mead Lincoln Lincoln North Platte Cedar Point Virginia Whitman Sidney	Lancaster Lancaster Lincoln Keith Gage Cherry Cheyenne	9,487.5 486.1 136.9 640.0 993.9 479.0 1,400.0 2,459.9
niversity of Nebraska - Lincoln, Other Nebraska Loc Agriculture Research & Development Center Agronomy Farm Campus Rec Adventure Sites Cedar Canyon (FHA) Cedar Point Biological Station Dalby-Halleck Farm Gudmundsen Sandhills Lab High Plains Agricultural Lab Horning Forestry Farm	ations Mead Lincoln Lincoln North Platte Cedar Point Virginia Whitman	Lancaster Lancaster Lincoln Keith Gage Cherry Cheyenne Cass	9,487.5 486.1 136.9 640.0 993.9 479.0 1,400.0 2,459.9 240.0
niversity of Nebraska - Lincoln, Other Nebraska Loc Agriculture Research & Development Center Agronomy Farm Campus Rec Adventure Sites Cedar Canyon (FHA) Cedar Point Biological Station Dalby-Halleck Farm Gudmundsen Sandhills Lab High Plains Agricultural Lab Horning Forestry Farm Living Snowfence	ations Mead Lincoln Lincoln North Platte Cedar Point Virginia Whitman Sidney Plattsmouth	Lancaster Lancaster Lincoln Keith Gage Cherry Cheyenne Cass Dixon	9,487.5 486.1 136.9 640.0 993.9 479.0 1,400.0 2,459.9 240.0
niversity of Nebraska - Lincoln, Other Nebraska Loc Agriculture Research & Development Center Agronomy Farm Campus Rec Adventure Sites Cedar Canyon (FHA) Cedar Point Biological Station Dalby-Halleck Farm Gudmundsen Sandhills Lab High Plains Agricultural Lab Horning Forestry Farm Living Snowfence Northeast Research & Extension	ations Mead Lincoln Lincoln North Platte Cedar Point Virginia Whitman Sidney	Lancaster Lancaster Lincoln Keith Gage Cherry Cheyenne Cass Dixon Dixon	9,487.5 486.1 136.9 640.0 993.9 479.0 1,400.0 2,459.9 240.0 2.7 320.0
niversity of Nebraska - Lincoln, Other Nebraska Loc Agriculture Research & Development Center Agronomy Farm Campus Rec Adventure Sites Cedar Canyon (FHA) Cedar Point Biological Station Dalby-Halleck Farm Gudmundsen Sandhills Lab High Plains Agricultural Lab Horning Forestry Farm Living Snowfence Northeast Research & Extension Panhandle Exp. Range	Mead Lincoln Lincoln North Platte Cedar Point Virginia Whitman Sidney Plattsmouth Concord	Lancaster Lancaster Lincoln Keith Gage Cherry Cheyenne Cass Dixon Dixon Sioux	9,487.5 486.1 136.9 640.0 993.9 479.0 1,400.0 2,459.9 240.0 2.7 320.0 800.0
niversity of Nebraska - Lincoln, Other Nebraska Loc Agriculture Research & Development Center Agronomy Farm Campus Rec Adventure Sites Cedar Canyon (FHA) Cedar Point Biological Station Dalby-Halleck Farm Gudmundsen Sandhills Lab High Plains Agricultural Lab Horning Forestry Farm Living Snowfence Northeast Research & Extension Panhandle Exp. Range Panhandle Research & Extension	ations Mead Lincoln Lincoln North Platte Cedar Point Virginia Whitman Sidney Plattsmouth Concord Scottsbluff	Lancaster Lancaster Lincoln Keith Gage Cherry Cheyenne Cass Dixon Dixon Sioux Scotts Bluff	9,487.5 486.1 136.9 640.0 993.9 479.0 1,400.0 2,459.9 240.0 2.7 320.0 800.0
niversity of Nebraska - Lincoln, Other Nebraska Loc Agriculture Research & Development Center Agronomy Farm Campus Rec Adventure Sites Cedar Canyon (FHA) Cedar Point Biological Station Dalby-Halleck Farm Gudmundsen Sandhills Lab High Plains Agricultural Lab Horning Forestry Farm Living Snowfence Northeast Research & Extension Panhandle Exp. Range Panhandle Research & Extension Rogers Memorial Farm	ations Mead Lincoln Lincoln North Platte Cedar Point Virginia Whitman Sidney Plattsmouth Concord Scottsbluff Eagle	Lancaster Lancaster Lincoln Keith Gage Cherry Cheyenne Cass Dixon Dixon Sioux Scotts Bluff Cass	9,487.5 486.1 136.9 640.0 993.9 479.0 1,400.0 2,459.9 240.0 2.7 320.0 800.0 187.0 320.0
niversity of Nebraska - Lincoln, Other Nebraska Loc Agriculture Research & Development Center Agronomy Farm Campus Rec Adventure Sites Cedar Canyon (FHA) Cedar Point Biological Station Dalby-Halleck Farm Gudmundsen Sandhills Lab High Plains Agricultural Lab Horning Forestry Farm Living Snowfence Northeast Research & Extension Panhandle Exp. Range Panhandle Research & Extension Rogers Memorial Farm Scottsbluff Agriculture Lab	ations Mead Lincoln Lincoln North Platte Cedar Point Virginia Whitman Sidney Plattsmouth Concord Scottsbluff	Lancaster Lancaster Lincoln Keith Gage Cherry Cheyenne Cass Dixon Dixon Sioux Scotts Bluff Cass Scotts Bluff	9,487.5 486.1 136.9 640.0 993.9 479.0 1,400.0 2,459.9 240.0 800.0 187.0 320.0 360.0
niversity of Nebraska - Lincoln, Other Nebraska Loc Agriculture Research & Development Center Agronomy Farm Campus Rec Adventure Sites Cedar Canyon (FHA) Cedar Point Biological Station Dalby-Halleck Farm Gudmundsen Sandhills Lab High Plains Agricultural Lab Horning Forestry Farm Living Snowfence Northeast Research & Extension Panhandle Exp. Range Panhandle Research & Extension Rogers Memorial Farm Scottsbluff Agriculture Lab West Central Research & Extention Center	Mead Lincoln Lincoln North Platte Cedar Point Virginia Whitman Sidney Plattsmouth Concord Scottsbluff Eagle Mitchell	Lancaster Lancaster Lincoln Keith Gage Cherry Cheyenne Cass Dixon Dixon Sioux Scotts Bluff Cass Scotts Bluff Lincoln	9,487.5 486.1 136.9 640.0 993.9 479.0 1,400.0 2,459.9 240.0 2.7 320.0 800.0 187.0 360.0 1,798.0
niversity of Nebraska - Lincoln, Other Nebraska Loc Agriculture Research & Development Center Agronomy Farm Campus Rec Adventure Sites Cedar Canyon (FHA) Cedar Point Biological Station Dalby-Halleck Farm Gudmundsen Sandhills Lab High Plains Agricultural Lab Horning Forestry Farm Living Snowfence Northeast Research & Extension Panhandle Exp. Range Panhandle Research & Extension Rogers Memorial Farm Scottsbluff Agriculture Lab	ations Mead Lincoln Lincoln North Platte Cedar Point Virginia Whitman Sidney Plattsmouth Concord Scottsbluff Eagle	Lancaster Lancaster Lincoln Keith Gage Cherry Cheyenne Cass Dixon Dixon Sioux Scotts Bluff Cass Scotts Bluff	9,487 486. 136 640.0 993 479.0 1,400.0 2,459.0 240.0 800.0 187.0 320.0 360.0 1,798.0 1,269.0
niversity of Nebraska - Lincoln, Other Nebraska Loc Agriculture Research & Development Center Agronomy Farm Campus Rec Adventure Sites Cedar Canyon (FHA) Cedar Point Biological Station Dalby-Halleck Farm Gudmundsen Sandhills Lab High Plains Agricultural Lab Horning Forestry Farm Living Snowfence Northeast Research & Extension Panhandle Exp. Range Panhandle Research & Extension Rogers Memorial Farm Scottsbluff Agriculture Lab West Central Research & Extention Center West Central Water Resources Field Lab (Grapes Family Farm)	Mead Lincoln Lincoln North Platte Cedar Point Virginia Whitman Sidney Plattsmouth Concord Scottsbluff Eagle Mitchell	Lancaster Lancaster Lincoln Keith Gage Cherry Cheyenne Cass Dixon Dixon Sioux Scotts Bluff Cass Scotts Bluff Lincoln	9,487.4 486.1 136.9 640.0 993.9 479.0 1,400.0 2,459.9 240.0 800.0 187.0 320.0 360.0 1,798.0 1,269.9 21,381.8
Agriculture Research & Development Center Agronomy Farm Campus Rec Adventure Sites Cedar Canyon (FHA) Cedar Point Biological Station Dalby-Halleck Farm Gudmundsen Sandhills Lab High Plains Agricultural Lab Horning Forestry Farm Living Snowfence Northeast Research & Extension Panhandle Exp. Range Panhandle Research & Extension Rogers Memorial Farm Scottsbluff Agriculture Lab West Central Research & Extention Center West Central Water Resources Field Lab (Grapes Family Farm) Owned by NU	Mead Lincoln Lincoln North Platte Cedar Point Virginia Whitman Sidney Plattsmouth Concord Scottsbluff Eagle Mitchell	Lancaster Lancaster Lincoln Keith Gage Cherry Cheyenne Cass Dixon Dixon Sioux Scotts Bluff Cass Scotts Bluff Lincoln Keith	9,487.5 486.1 136.9 640.0 993.9 479.0 1,400.0 2,459.9 240.0 800.0 187.0 320.0 360.0 1,798.0 1,269.9 21,381.8
Agriculture Research & Development Center Agronomy Farm Campus Rec Adventure Sites Cedar Canyon (FHA) Cedar Point Biological Station Dalby-Halleck Farm Gudmundsen Sandhills Lab High Plains Agricultural Lab Horning Forestry Farm Living Snowfence Northeast Research & Extension Panhandle Exp. Range Panhandle Research & Extension Rogers Memorial Farm Scottsbluff Agriculture Lab West Central Research & Extention Center West Central Water Resources Field Lab (Grapes Family Farm) Owned by NU Barta Ranch - Long Pine	Mead Lincoln Lincoln North Platte Cedar Point Virginia Whitman Sidney Plattsmouth Concord Scottsbluff Eagle Mitchell	Lancaster Lancaster Lincoln Keith Gage Cherry Cheyenne Cass Dixon Dixon Sioux Scotts Bluff Cass Scotts Bluff Lincoln Keith Brown Gage	9,487.5 486.1 136.9 640.0 993.9 479.0 1,400.0 2,459.9 240.0 800.0 187.0 320.0 360.0 1,798.0 1,269.9 21,381.8
Agriculture Research & Development Center Agronomy Farm Campus Rec Adventure Sites Cedar Canyon (FHA) Cedar Point Biological Station Dalby-Halleck Farm Gudmundsen Sandhills Lab High Plains Agricultural Lab Horning Forestry Farm Living Snowfence Northeast Research & Extension Panhandle Exp. Range Panhandle Research & Extension Rogers Memorial Farm Scottsbluff Agriculture Lab West Central Research & Extention Center West Central Water Resources Field Lab (Grapes Family Farm) Owned by NU Barta Ranch - Long Pine Dalbey-Halleck Farm - Virginia Gudmundsen Sandhills Lab - Whitman	Mead Lincoln Lincoln North Platte Cedar Point Virginia Whitman Sidney Plattsmouth Concord Scottsbluff Eagle Mitchell	Lancaster Lancaster Lincoln Keith Gage Cherry Cheyenne Cass Dixon Dixon Sioux Scotts Bluff Cass Scotts Bluff Lincoln Keith Brown	9,487.5 486.1 136.9 640.0 993.9 479.0 1,400.0 2,459.9 240.0 800.0 187.6 320.0 360.0 1,798.0 1,269.9 21,381.8 5,896.7 640.0 11,377.0
niversity of Nebraska - Lincoln, Other Nebraska Loc Agriculture Research & Development Center Agronomy Farm Campus Rec Adventure Sites Cedar Canyon (FHA) Cedar Point Biological Station Dalby-Halleck Farm Gudmundsen Sandhills Lab High Plains Agricultural Lab Horning Forestry Farm Living Snowfence Northeast Research & Extension Panhandle Exp. Range Panhandle Research & Extension Rogers Memorial Farm Scottsbluff Agriculture Lab West Central Research & Extention Center West Central Water Resources Field Lab (Grapes Family Farm) Owned by NU Barta Ranch - Long Pine Dalbey-Halleck Farm - Virginia Gudmundsen Sandhills Lab - Whitman Madigan Prairies	Mead Lincoln Lincoln North Platte Cedar Point Virginia Whitman Sidney Plattsmouth Concord Scottsbluff Eagle Mitchell	Lancaster Lancaster Lincoln Keith Gage Cherry Cheyenne Cass Dixon Dixon Sioux Scotts Bluff Cass Scotts Bluff Lincoln Keith Brown Gage Cherry Saunders	9,487.5 486.1 136.9 640.0 993.9 479.0 1,400.0 2,459.9 240.0 800.0 187.6 320.0 360.0 1,798.0 1,269.9 21,381.8 5,896.7 640.0 11,377.0
niversity of Nebraska - Lincoln, Other Nebraska Loc Agriculture Research & Development Center Agronomy Farm Campus Rec Adventure Sites Cedar Canyon (FHA) Cedar Point Biological Station Dalby-Halleck Farm Gudmundsen Sandhills Lab High Plains Agricultural Lab Horning Forestry Farm Living Snowfence Northeast Research & Extension Panhandle Exp. Range Panhandle Research & Extension Rogers Memorial Farm Scottsbluff Agriculture Lab West Central Research & Extention Center West Central Water Resources Field Lab (Grapes Family Farm) Owned by NU Barta Ranch - Long Pine Dalbey-Halleck Farm - Virginia Gudmundsen Sandhills Lab - Whitman Madigan Prairies Nine Mile Prairie	Mead Lincoln Lincoln North Platte Cedar Point Virginia Whitman Sidney Plattsmouth Concord Scottsbluff Eagle Mitchell	Lancaster Lancaster Lincoln Keith Gage Cherry Cheyenne Cass Dixon Dixon Sioux Scotts Bluff Cass Scotts Bluff Lincoln Keith Brown Gage Cherry Saunders Lancaster	9,487.5 486.1 136.9 640.0 993.9 479.0 1,400.0 2,459.9 240.0 360.0 187.6 320.0 360.0 1,798.0 1,269.9 21,381.8 5,896.7 640.0 11,377.0 33.0 228.0
niversity of Nebraska - Lincoln, Other Nebraska Loc Agriculture Research & Development Center Agronomy Farm Campus Rec Adventure Sites Cedar Canyon (FHA) Cedar Point Biological Station Dalby-Halleck Farm Gudmundsen Sandhills Lab High Plains Agricultural Lab Horning Forestry Farm Living Snowfence Northeast Research & Extension Panhandle Exp. Range Panhandle Research & Extension Rogers Memorial Farm Scottsbluff Agriculture Lab West Central Research & Extention Center West Central Water Resources Field Lab (Grapes Family Farm) Owned by NU Barta Ranch - Long Pine Dalbey-Halleck Farm - Virginia Gudmundsen Sandhills Lab - Whitman Madigan Prairies	Mead Lincoln Lincoln North Platte Cedar Point Virginia Whitman Sidney Plattsmouth Concord Scottsbluff Eagle Mitchell	Lancaster Lancaster Lincoln Keith Gage Cherry Cheyenne Cass Dixon Dixon Sioux Scotts Bluff Cass Scotts Bluff Lincoln Keith Brown Gage Cherry Saunders	9,487.5 486.1 136.9 640.0 993.9 479.0 1,400.0 2,459.9 240.0 360.0 187.6 320.0 360.0 1,798.0 1,269.9 21,381.8 5,896.7 640.0 11,377.0

Facilities Management Information Report Land Inventory

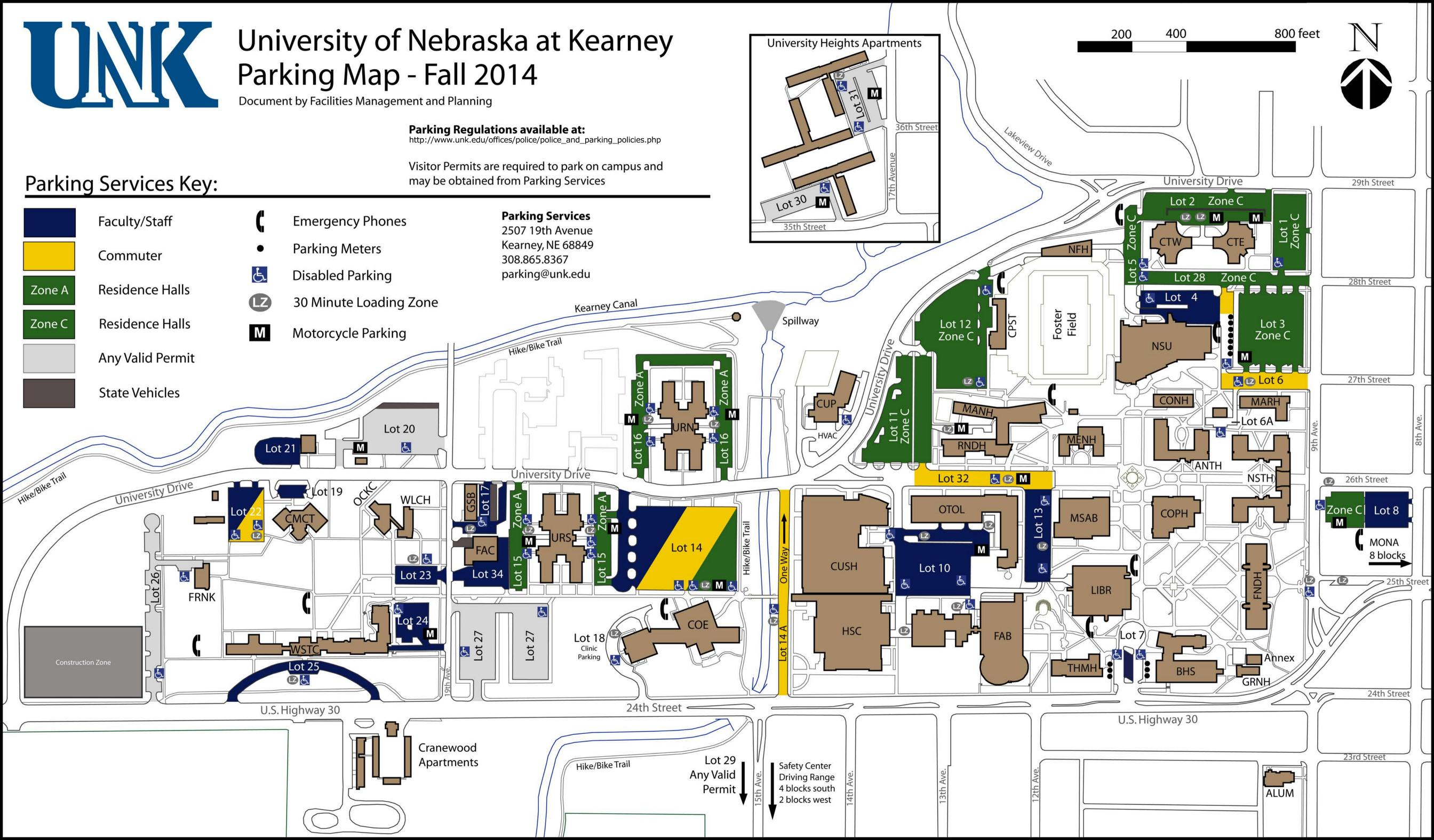
Property Name	City	County	Acreage June 30, 2014
Arapaho Prairie		Arthur	1,280.00
Archer Daniels Midland Company		Lancaster	163.20
Curttright Farm		Nemaha	42.50
Farm Lease		Brown	8.00
Farm Lease		Platte	10.00
Frampton Ranch		Lancaster	120.00
Larry Spangler		Lancaster	19.00
Lower Platte South NRD (Deadman's Run)		Lancaster	0.65
Northeast Research & Extension - Concord		Dixon	159.00
Princston Rest Area		Lancaster	22.90
South Central Research & Extension		Clay	640.00
Stuckenholtz Farm		Otoe	5.00
Owned by Others			2,470.25
Campus Total: University of Nebraska - Lincoln, Other Nebraska	raska Locations		42,146.82
University of Nebraska - Medical Center			
Campus - UNMC	Omaha	Douglas	109.98
Owned by NU			109.98
Campus - UNMC Foundation Owned	Omaha	Douglas	13.14
Owned by NU Foundation			13.14
Campus Total: University of Nebraska - Medical Center			123.12
University of Nebraska - Nebraska College of Techrange Campus, NCTA Curtis Owned by NU	Curtis	Frontier	604.20
Campus Total: University of Nebraska - Nebraska College of	Technical Agriculture		604.20
University of Nebraska - Omaha	recomment regreeateure		001.20
•			
Campus, UNO Center	Omaha	Douglas	61.09
Campus, UNO Dodge	Omaha	Douglas	88.79
Campus, UNO Pacific	Omaha	Douglas	73.97
Casterlar Property (Formerly Douglas County Bldg.)	0 1	Douglas	4.60
Glacier Creek Preserve	Omaha	Douglas	243.10
Owned by NU			471.55
East side of Papio Creek South of Center Street		Douglas	12.51
T. L. Davis Prairie (Elkhorn river property)		Douglas	21.64
Owned by NU Foundation		O	34.15
University of Nebraska Alumni Association at Dodge		Douglas	1.34
Owned by Others			1.34
Campus Total: University of Nebraska - Omaha			507.04
University of Nebraska - Central Administration			
Central Administration Property	Lincoln	Lancaster	3.80
Military Property	Lincoln	Lancaster	11.64
Owned by NU			15.44
Campus Total: University of Nebraska - Central Administration	on		15.44
Total all campuses:			44,779.18

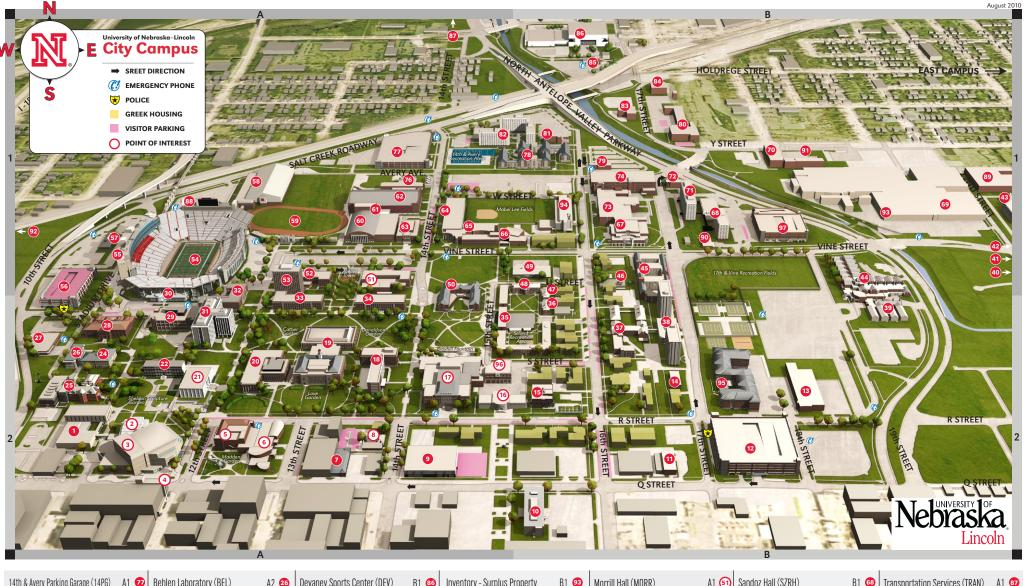
Facilities Management Information Report Outdoor Recreation and Athletic Facilities Inventory

Property Name	Gross Facility Area	Replacement Cost June 30, 2014
University of Nebraska - Kearney		
3 Intramural Fields	234,000	\$310,044
Cement Basketball Court	4,293	\$22,846
Illuminated Football Field/Track	261,250	\$2,427,043
Multi-Use Field	547,388	\$628,083
Owned by NU	1,046,931	\$3,388,015
Campus Total: University of Nebraska - Kearney	1,046,931	\$3,388,015
University of Nebraska - Lincoln		
1 Illuminated Sand Volleyball Court (Burr-Fedde)	2,952	\$51,838
1 Synthetic Turf Putting Green (14th & Avery)	1,200	\$21,757
1.5 Illuminated Basketbal Courts(North 17th Street)	14,400	\$214,995
2 Football Practice Fields	94,000	\$1,087,873
2 Illuminated Asphalt Basketball Courts (17th & Vine)	12,600	\$217,575
2 Illuminated Basketball Courts (14th & Avery)	14,400	\$217,575
2 Illuminated Grass Playing Fields (17th & Vine)	110,000	\$388,914
2 Illuminated Sand Volleyball Courts (17th & Vine)	6,000	\$62,816
2 Illuminated Sand Volleyball Courts (North 17th Street)	6,000	\$183,608
2 Illuminated Synthetic Turf Playing Fields (17th & Vine)	121,000	\$1,309,798
2 Illuminated Synthetic Turf Playing Fields (Mabel Lee Fields)	160,000	\$1,868,770
2 Illuminated Three Wall Racq./Handball Crts. (East Campus)	2,720	\$117,436
2 Sand Volleyball Courts (14th & Avery)	6,000	\$21,757
3 Illuminated Basketball Courts (East Campus)	24,200	\$271,968
3 Illuminated One Wall Racq./Handball Crts. (East Campus)s)	7,072	\$143,864
6 Illuminated Tennis Courts (14th & Avery)	57,600	\$979,085
6 Illuminated Tennis Courts (East Campus)	43,200	\$652,723
8 Illuminated Tennis Courts (17th & Vine)	61,000	\$870,298
Ed Wier Track & Field	212,800	\$3,002,314
Leadership Training Center (Improvements)	3,476,008	\$296,202
Outdoor Throws Area (Innovation Campus)	225,000	\$521,730
Playing Fields (East Campus)	204,000	\$721,259
Playing Fields (Whittier)	228,074	\$806,375
Sand Volleyball Court (Selleck)	4,800	\$52,904
Tom Osborne Field - in Memorial Stadium	85,868	\$1,471,617
Owned by NU	5,180,894	\$15,555,052
Flemming Fields Complex Haymarket Park Fields - insured by others	1,219,680	\$6,546,814
Owned by Others	1,219,680	\$6,546,814
Campus Total: University of Nebraska - Lincoln	6,400,574	\$22,101,866
University of Nebraska - Medical Center		
Ice Skating Rink	5,055	\$1,372,776
Owned by NU	5,055	\$1,372,776
Campus Total: University of Nebraska - Medical Center	5,055	\$1,372,776
University of Nebraska - Nebraska College of Technical Agriculture		
Soccer Field	8,400	\$6,001
Owned by NU	8,400	\$6,001
······································	0,700	40,001
Campus Total: University of Nebraska - Nebraska College of Technical Agricult	8,400	\$6,001

Facilities Management Information Report Outdoor Recreation and Athletic Facilities Inventory

Property Name	Gross Facility Area	Replacement Cost June 30, 2014
University of Nebraska - Omaha		
Center Location Athletic and Recreational Fields (3 fields)	243,000	\$102,077
Illuminated Football Field/Track	206,100	\$1,958,170
Owned by NU	449,100	\$2,060,247
Girls & Boys Town Baseball Fields - insured by others		
Owned by Others		
Campus Total: University of Nebraska - Omaha	449,100	\$2,060,247
Total all campuses:	7,910,060	\$28,928,906





A1 🕡 Behlen Laboratory (BEL) B1 🕮 Sandoz Hall (SZRH) 14th & Avery Parking Garage (14PG) Devaney Sports Center (DEV) B1 🚳 Inventory - Surplus Property Morrill Hall (MORR) Transportation Services (TRAN) 17th & R Parking Garage (17PG) B2 😰 Benton Hall (BENH) B1 42 Ed Weir Track & Soccer Stadium A1 🙃 Jackie Gaughan Multicultural Schramm Hall (SCRH) A1 82 U Street Apartments (UST) Nebraska Champions Club (NECH) A1 50 1820 R (1820) Bessey Hall (BESY) A1 💁 Extended Education and Outreach (900) B1 69 Center (GAUN) A2 96 Scott Engineering Center (SEC) University Health Center (UHC) Nebraska Hall (NH) 19th and Vine Parking Garage Bioscience Greenhouses (BIOG) B2 3 A2 (16) Seaton Hall (SEH) Facilities Management and Kauffman Academic Nebraska State Historical Society 48 University Housing Office (UHOF) 420 University Terrace (420) B2 🐠 Brace Laboratory (BL) A2 24 Planning (FMP) Residential Center (KAUF) A1 50 Nebraska Union (NU) Schorr Center (SHOR) A2 30 UNL Children's Center B1 👨 A2 33 501 Building (501) Burnett Hall (BURN) Facilities Management Shops (FMS) B1 69 Key Services (FMS) Neihardt Residence Center Selleck Quadrangle (SELK) UNL Credit Union (UNLCU) B2 🐽 900 N. 22nd (900) B1 🚳 Fairfield Hall (FAIR) B2 33 Sheldon Museum of Art (SHEL) Business Services Complex (BSC) Kimball Recital Hall (KRH) Oldfather Hall (OLDH) A1 🚳 A2 (21) Utility Plant (CCUP) 940 N. 17th (940) B1 👨 Haymarket Park Stadium Smith Hall (SMRH) Campus Recreation Boat House (BOAT) Landscape Services (LAND) Osborne Athletic Complex (MSTD) A1 🙉 Van Brunt Visitors Center (RVB) A2 (3) Abel Hall (ARH) Campus Recreation Center (CREC) A1 🚳 Complex (HAYB) Lied Center for Performing Arts (LIED) Othmer Hall (OTHM) B1 🚳 Stadium Drive Parking Garage (SDPG) A1 🙃 The Village (VILL) Alexander Building (ALEX) Canfield Administration Hamilton Hall (HAH) A2 31 Love Hall (LOVH) B2 🗿 Parking & Transit Services (SDPG) A1 🙃 State Museum of Natural Vine Street Apartments (2222, 2244) B1 🐠 American Mathematics Competitions Building (ADMN) (ADMS) Harner Hall (HRH) A1 🐵 Love Library (LLN) (LLS) A2 19 Pershing Military & Naval History (MORR) Watson Building (WAT) A2 📵 Cather Hall (CRH) Hawks Championship Center (HCC) A1 68 Mabel Lee Hall (MABL) A1 64 Syford House (SYF) Westbrook Music Building (WMB) A2 1 Building (1740) B1 🐽 B2 38 Science Building (M&N) A1 63 Andersen Hall (ANDN) Coliseum (COL) Henzlik Hall (HENZ) Teachers College Hall (TEAC) A1 60 A1 66 Manter Hall (MANT) Piper Hall (PIPH) B2 3 Whittier Research Center (WHIT) B1 43 Andrews Hall (ANDR) College of Business Administration (CBA) A2 20 Heppner Hall (HEPP) B2 3 Mary Riepma Ross Media B2 38 Technology Development A2 🕖 Wick Alumni Center (WICK) B2 15 Pound Hall (PRH) Architecture Hall (ARCH) (ARCW) A2 25 Cook Pavilion (COOK) Hewit Academic Center (HEWA) A1 🙃 Arts Center (RVB) Raymond Hall (RAYH) Temple Building (TEMP) A2 (5) Woods Art Building (WAB) A2 22 B1 45 Theodore Jorgensen Hall (JH) B1 🤷 Avery Hall (AVH) The Courtyards (CORT) Hewit Place (HEWP) A2 Memorial Stadium Richards Hall (RH) A2 28 Culture Center (333) A2 (8) Husker Hall (HUSK) Midwest Roadside Safety Facility (FMC) B1 65 Beadle Center (BEAD) B1 41 Robert E. Knoll Residential Center B2 95 Track Office Building (TOB)



Activities Building (AB) Agricultural Communications Building (ACB) Agricultural Hall (AGH) Agronomy & Horticulture /Forestry Shops (AHFS) Agronomy & Horticulture Greenhouse 1 (AHG1) Agronomy & Horticulture Greenhouse 2 (AHG2) Agronomy & Horticulture Greenhouse 3 (AHG3) Agronomy & Horticulture Greenhouse 4 (AHG4)

A2 30 Agronomy & Horticulture Physiology Building (AHPH) Animal Science Complex (ANSC) A2 Baker Hall (MBH) Barkley Memorial Center (BKC) B1 65 Biochemistry Hall (BCH) Burr Hall (BRH) B1 66 C.Y. Thompson Library (CYT) Chase Hall (CHA) B1 70 College of Dentistry (DENT) College of Law (LAW) B1 22 Colonial Terrace Apartments

A2 🔞

B1 4 Dairy Store

A1 🚳 Environmental Health & Safety B1 43 Entomology Hall (ENTO) B1 42 Entomology Greenhouse 2 (EGR2) B2 📵 Entomology Greenhouse 3 (EGR3) B2 🕰 Family Resource Center (FRC) A2 33 Fedde Hall (FRH) B2 🐽 Filley Hall (FYH) A1 38 Food Industry Complex (FOOD) B2 😰 Forage Research Laboratory (FORL) B2 📵 Forestry Hall (FORS) Hardin Hall (HARH) A2 **1** Conservation & Survey Annex (CSA) A1 60 Home Economics Building (HECO) Insectary Building (INSB) A2 (9)

A2 🗿 A1 64 Kiesselbach Crops Research A2 30 B1 📆 B1 63 A2 🗐 A2 6 A2 32 A2 🗿 B2 🕡 A2 28 A2 2

A2 (31)

Laboratory (KCR) Landscape Services (LSEC) Larsen Tractor Museum (LTM) Leverton Hall (LEV) Library Depository Retrieval Facility (LDR) Loeffel Meat Laboratory (LML) Love Memorial Hall (LRH) McCollum Hall (LAW) Morrison Center (MOLR) Miller Hall (MILH) Mussehl Hall (MUSH)

National Agroforestry Center (NAC) National Agroforestry Center A1 27 Storage Building (NAST) A1 📆 Nebraska East Union (NEU) A1 39 Nebraska Statewide Arboretum A2 37 Greenhouse (NSAG) Pershing Armory (PA) Pershing Maintenance (PM) B1 46 Plant Pathology Greenhouse (PPG) A2 3 Plant Science B2 📵 Teaching Greenhouse (PSTG) B1 🔼 Plant Sciences Hall (PLSH)

Poultry Building F (POF)

Poultry Building H & I (POHI)

A2 25

B1 40 Quilt Center (QSC) Robert Hillestad Gallery B1 69 Service Building (SVC) A2 29 Schmid Law Library Splinter Laboratories (SPL) B1 Staples Child Development Laboratory (CDL) Stewart Seed Laboratory (SSL) B1 📵 Terry M. Carpenter Telecommunications Center (TELC) B1 22 Textile Design Studio (TDS)

A1 52 Tractor Testing Track

USDA Physiology Building (USDP) Utility Plant (ECUP) A2 65 Varner Hall (VARH) A1 63 Veterinary Medicine and Biomedical Sciences Hall (VBS) A1 36 Veterinary Diagnostic Center (VDC) B1 49 Warehouse 1 (W1) Teaching Greenhouse East (TGE) B2 21 Warehouse 2 (W2) Teaching Greenhouse West (TGW) B2 🗿 Water Sciences Laboratory (WL)

A1 35

A2 4

A1 63



A1 🚭

A1 66

B2 🐽

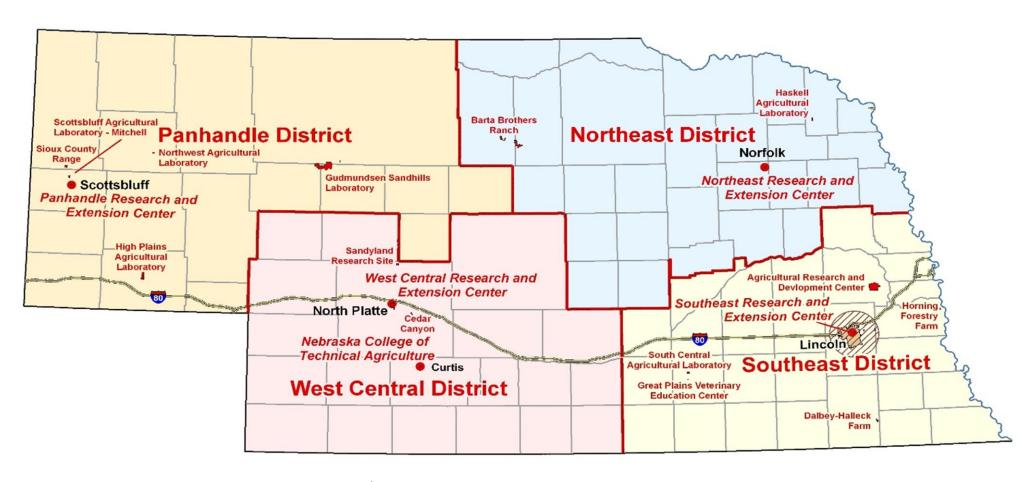
B1 44

B1 45

A1 64

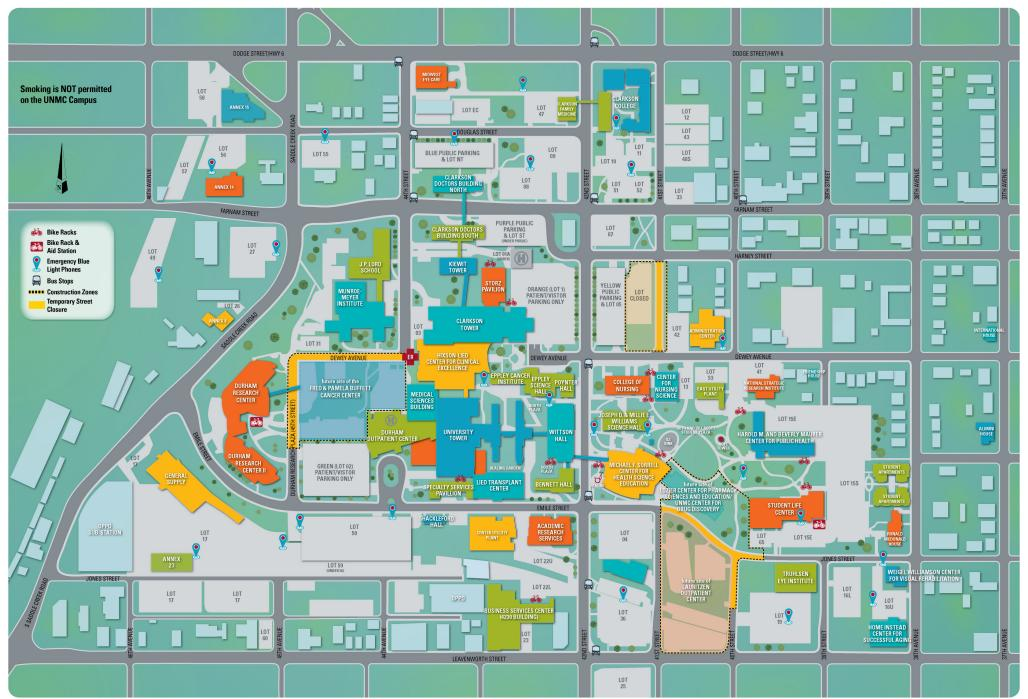
B1 50

A2 26



Institute of Agriculture & Natural Resources Facility Locations





WEST ENTRANCE DODGE STREET

UPDATE 6/6/2014

St. Margaret Mary

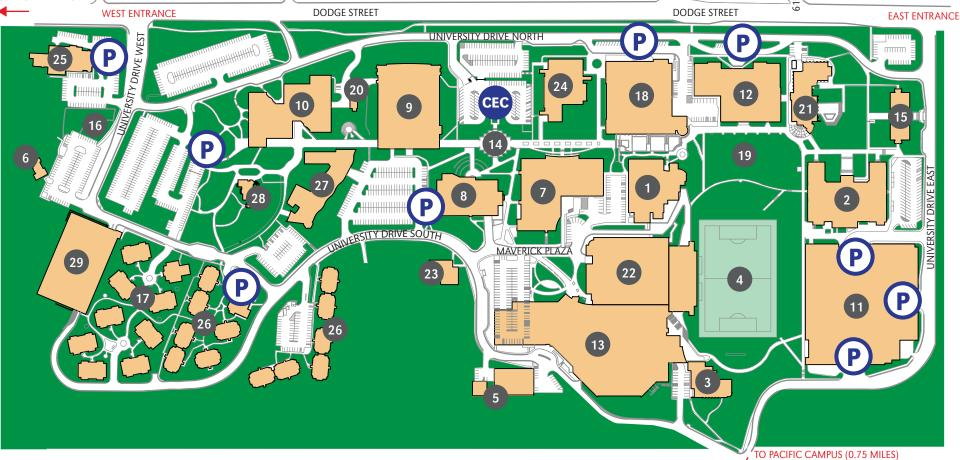
St. Margaret Mary

DODGE STREET

DODGE STREET

DODGE STREET

TO CROSSROADS GARAGE PARKING



- 1 Allwine Hall (AH)
- 2 Arts & Sciences Hall (ASH)
- 3 Biomechanics Research Building (BRB)
- 4 Caniglia Field (CF)
- 5 Central Utilities Plant (CUP)
- 6 Child Care Center (CCC)
- 7 College of Public Affairs & Community Service (CPACS)
- 8 Community Engagement Center (CEC)
- 9 Criss Library (CL)
- 10 Durham Science Center (DSC)

- 11 East Parking Garage (EPG)
- 12 Eppley Administration Building (EAB)
- 13 Health, Physical Education & Recreation (HPER)
- 14 Henningson Memorial Campanile (HMC) (clock tower)
- 15 Kayser Hall (KH)
- 16 Landscape Services (LS)
- 17 Maverick Village (MV)
- 18 Milo Bail Student Center (MBSC)
- 19 Pep Bowl (open space)
- 20 Resource Conservation & Recovery Area (RCRA)

- 21 Roskens Hall (RH)
- 22 Sapp Fieldhouse (SFH)
- 23 Sculpture & Ceramics Studio (SCS)
- 24 Strauss Performing Arts Center (SPAC)
- 25 Thompson Alumni Center (TAC)
- 26 University Village (UV)
- 27 Weber Fine Arts Building (WFAB)
- 28 Welcome Center (WC)
- 29 West Parking Garage (WPG)

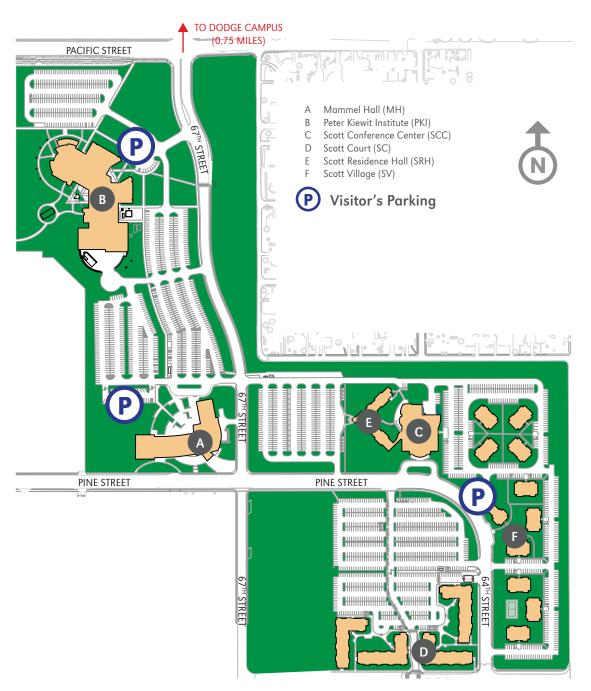


Visitor's Parking



CEC Visitor's Parking







Facilities Management Information Report

Glossary

CURRENT REPLACEMENT COST - The replacement cost includes labor, materials, supervision, contractor's overhead and profit, insurance, and all professional fees. It excludes moveable equipment, boilers, chillers, electric power generation equipment, land values, art work, utilities beyond the 5 foot line, site work, and the cost of moving. Replacement costs for 2005 are determined from the Marshall and Swift Building Cost Index and updated in 2006, 2007, 2008, 2009, 2010, 2011, 2012, 2013, and 2014 using industry inflation factors. The University of Nebraska Medical Center (UNMC) updated their facilities using Marshall and Swift Building Cost Index for 2011. The University of Nebraska at Omaha updated their facilities using Marshall and Swift building Cost Index for 2013.

INSURANCE - All buildings are insured by the University of Nebraska unless indicated otherwise.

GROSS BUILDING AREA

Definition: The sum of all areas on all floors of a building included within the outside faces of its exterior walls, including floor penetration areas, however insignificant, for circulation and shaft areas that connect one floor to another.

Basis for Measurement: Gross area is computed by physically measuring or scaling measurements from the outside faces of exterior walls, disregarding cornices, pilasters, buttresses, etc., which extend beyond the wall faces. Exclude areas having less than a six-foot, six-inch clear ceiling height unless the criteria of a separate structure are met.

Measured in terms of gross square feet (GSF),

Gross Area = Net Usable Area + Structural Space.

Description: In addition to all the internal floored spaces obviously covered above, gross area should include the following: excavated basement areas; mezzanines, penthouses, and attics; garages; enclosed porches, inner or outer balconies whether walled or not, if they are utilized for operational functions; and corridors whether walled or not, provided they are within the outside face lines of the building, to the extent of the roof drip line. The footprints of stairways, elevator shafts, and ducts (examples of building infrastructure) are to be counted as gross area on each floor through which they pass.

Limitations: Exclude open areas such as parking lots, playing fields, courts, and light wells, or portions of upper floors eliminated by rooms or lobbies that rise above single-floor ceiling height.

Exception: Include top, unroofed floor of parking structures where parking is available.

TYPE OF STRUCTURE - The type of structure is the basic criteria dividing all buildings into five basic cost groups by type of framing (supporting columns and beams), walls, floors and roof structures, and fireproofing.

Class "A" buildings have fireproofed structural steel frames with reinforced concrete or masonry floors and roofs.

Class "B" buildings have reinforced concrete frames and concrete or masonry floors and roofs.

Class "C" buildings have masonry or concrete exterior walls, and wood or steel roof and floor structures, except for concrete slab on grade.

Class "D" buildings generally have wood frame, floor, and roof structure. They may have a concrete floor on grade and other substitute materials, but is considered combustible construction. This class includes the pre-engineered pole frame buildings.

Class "S" buildings have frames, roofs, and walls of incombustible metal. This class includes the pre-engineered metal buildings.

Class "O" buildings are other miscellaneous construction.

In each class there will be variations, combinations and sub-classes.

In most localities, some buildings are built which are hybrids in construction, such as those with complete Class A framing, including columns and girders, but with wood floor joists and sheathing.

Facilities Management Information Report

Glossary (continued)

CLASS "A" BUILDINGS

The primary feature of Class A buildings is the fireproofed structural steel frame, which may be welded, bolted, or riveted together. The fireproofing may be masonry, poured concrete, plaster, sprayed fiber, or any other type which will give a high fire-resistant rating.

Floors and roofs in Class A structures are normally reinforced concrete on steel decking or formed slabs resting on the frame or poured so as to become integral with it. They may also be composed of prefabricated panels and may be mechanically stressed.

Exterior walls will be curtain walls of masonry, concrete, steel studs and masonry, tile or stucco, or one of the many types of panels of metal, glass, concrete, and other materials. Interior partitions will frequently be of masonry or gypsum block although many moveable and lightweight partitions are used.

Included in this classification are Uniform, Basic and Standard Building Code construction, Types I and II (noncombustible) and ISO Classes 5 and 6 if the framing is protected steel. ISO Class 5 and 6 buildings with load-bearing walls and no interior framing and most low rise buildings should be classified as Class C for pricing purposes. This class is also referred to as Modified Fire Resistive or Two-Four Hour construction.

CLASS "B" BUILDINGS

The primary characteristic of a Class B building is the reinforced concrete frame in which the columns and beams can be either formed or precast concrete. They may be mechanically stressed. It is a fire resistant structure.

Floors and roofs in Class B structures are formed or precast concrete slabs. The exterior walls will generally be masonry or reinforced concrete curtain walls or any of the many types of wall panels of concrete, metal, glass, or stone, etc. In some Class B buildings, the walls may be partially load-bearing. Interior partitions are often masonry, reinforced concrete or gypsum block, but many lightweight and movable partitions are used where structural walls are not needed.

Included in this classification are Uniform, Basic and Standard Building Code Types I and II (noncombustible) and ISO Classes 5 and 6 if the framing is concrete. ISO Class 5 and 6 buildings with load-bearing walls and no interior framing and most low rise buildings should be classified as Class C for pricing purposes. This class is also referred to as Fire Resistive or Two-Four Hour construction.

CLASS "C" BUILDINGS

Class C buildings are characterized by masonry or reinforced concrete (including tilt-up) construction. The walls may be load-bearing, i.e., supporting roof and upper floor loads, or non-bearing with open concrete, steel, or wood columns, bents or arches supporting the load. Floors and roofs are supported on wood or steel joists or trusses, or the floor may be concrete slab on the ground. Upper floors or roofs may be of concrete plank, steel deck, or wood. Bearing walls are frequently strengthened by concrete bond beams or pilasters. Included in this classification are Uniform and Basic Building Code Types III (noncombustible wall) Standard Code Types V and ISO Classes 2 and 4, and those Class 5 and 6 buildings which have load-bearing walls without interior framing and of low rise (3 stories or less) design. This class is also referred to as Masonry or Unprotected Noncombustible, Joisted or Unprotected Masonry, or Ordinary or Unprotected-One Hour and to include certain Two Hour or Mill construction.

CLASS "D" BUILDINGS

Class D buildings are characterized by combustible construction. The exterior walls may be made up of closely spaced wood or steel studs as in the case of a typical frame house, with an exterior covering of wood siding, shingles, stucco, brick or stone veneer, or other materials. Otherwise, they may consist of an open skeleton wood frame on which some form of curtain wall is applied including the pre-engineered pole buildings.

Floors and roofs are supported on wood or steel joists or trusses or the floor may be a concrete slab on the ground. Upper floors or roofs may consist of wood or metal deck, prefabricated panels or sheathing.

Construction Type V (wood-frame) of the Uniform, Type IV Basic and Type VI Standard Building Code is included in this classification and ISO Class 1 buildings. This class is also referred to as Unprotected Protected One Hour Construction.

Class D is further used to include all buildings that do not fit into any other classification.

CLASS "S" BUILDINGS

Class S buildings are characterized by incombustible construction and prefabricated structural members. The exterior walls may be steel studs or an open steel skeleton frame with exterior single or sandwich wall coverings consisting of prefabricated panels or sheet siding. Floors and roofs are supported on steel joists or beams, or the floor may be a concrete slab on grade. Upper floors or roofs may consist of metal deck, prefabricated panels or sheathing.

Included in this classification is Uniform and Standard Building Code construction. Type IV (non-combustible), Basic Code Type V and ISO Class 3 buildings. This class is also referred to as Noncombustible and can be One Hour Type II construction.